# **EUROPEAN FM PROVIDER** Report

2021

----



DREES & SOMMER

# Table of Contents

Introduction	3
Background and Methodology	4
Will 50% of the FM jobs be automated within the next 10 years?	5
Realising building performance through the experience of people.	8
Overview of European FM providers participating in the survey	10
Company profiles of European FM providers	
participating in the survey	18
AGT Facility Management SA	19
Armonia	21
Atalian Global Services	23
B+N Facility Services	25
Bouygues Energies & Services	27
CBRE Global Workplace Solutions	29
Dussmann Group	31

European Customer Synergy S.A. (ECS)	33
First Facility	35
Gegenbauer Holding SE & Co. KG	37
GEMMO SPA	39
GLOBE WILLIAMS INTERNATIONAL	41
ISS	43
Klüh Service Management GmbH	45
Mace (Operate Group)	47
OKIN Facility	49
Reiwag Building Support Services	51
FR Sauter AG Schweiz	53
SPIE SA	55
Vebego International V.A.	57
WISAG (WISAG Facility Service Holding +	
WISAG Service Holding Europa)	59
Short company profiles of other European	
FM providers	61
Glossary	69
Desk-based research: List of references	71

### Introduction

After the success of the first European FM Provider Report last year, we present the second edition, continuing with our aim of increasing transparency in the European FM market.

Maintaining an overview of today's FM market is a major challenge. The market is still characterised by a low degree of transparency. Globalisation and the ever-increasing connectivity that goes hand in hand with it further reinforces this situation. FM companies are increasingly focussing on their core business while offering additional services through strategic co-operations. Consequently, the trend towards more bundled service offerings is becoming more and more apparent.

With this report, we would like to play our part in increasing transparency in the European FM market. For this reason, the report is available to everyone free of charge. For clients, the report provides a good overview of the FM market and for FM providers it offers the opportunity to present their international presence to the reader.

We are pleased to work again with our partner, the Royal Institution of Chartered Surveyors (RICS). We would also like to thank all FM providers who have provided us with their data and made the report possible again this year.

Christoph Heer and Thomas Häusser



CHRISTOPH HEER Associate Partner and Managing Director, Drees & Sommer Switzerland



**THOMAS HÄUSSER** Partner at Drees & Sommer SE

### Background and Methodology

#### Aim

This report aims to increase the transparency of Facility Management (FM) providers in the European market. When creating this report, we had to consider that, according to the DIN EN 15221-4 standard, the spectrum of FM services ranges from various offerings in the area of space and infrastructure to services in the area of people and organization.

As a result of this wide range and variety of services, meaningful market data has been largely lacking, and comparability difficult to achieve. This report seeks to provide a well-structured and up-to-date overview to improve this situation for the European FM market.

#### Purpose

Firstly, the report provides companies that require FM services an overview of the market, allowing them to identify and target potential suppliers, taking into account the number of employees, regional and functional criteria.

Secondly, the report gives FM providers the opportunity to present their company and the services they offer in the European market in a structured way. Furthermore, the report can serve as a basis for further analyses and a benchmark for all market participants.

#### Methodology

To create the list of FM providers, a survey was conducted to identify the largest integrated FM providers in the European market. Only providers meeting the following criteria were considered: the companies had to offer a number of FM services and they needed to be active in at least two European countries. The research conducted by RICS and Drees & Sommer identified 47 FM providers that fulfilled these criteria.

In total 47 FM companies were contacted, of which 21 completed the survey. These companies are described in detail in this report. In addition, a brief overview of the other 26 FM providers, based on desk-based research, has been included.

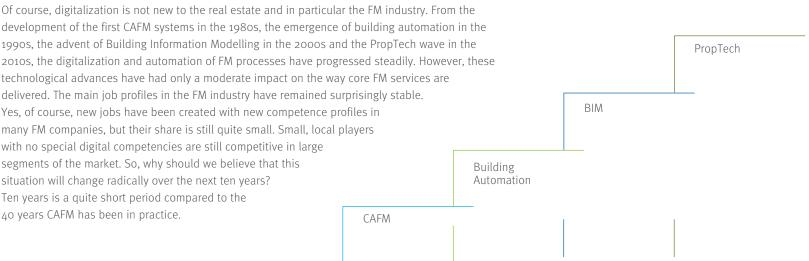
#### Outlook

With this report, we have successfully provided readers with a comprehensive overview of FM providers in the European market. We will continuously improve the market coverage and the way data is structured and presented in future editions of this report.

# Will 50% of the FM jobs be automated within the next 10 years?

Digitalization is penetrating all businesses and societies with renewed force since the outbreak of the Covid-19 crisis. Trends such as mobile working, the paperless office and videoconferencing, which took years or even decades to get initial acceptance, have moved forward at an unprecedented speed. Technological advances such as cloud computing, artificial intelligence, and IoT have created a whole new range of levers for productivity improvement across all industries. Bringing these two factors together – the availability and the acceptance of new technologies – raises the expectation that major disruptions will bring significant productivity improvements to more traditional industries such as construction and real estate.

#### The progress of digitalization in the FM industry



1980s

2010s

2000s

#### Disruptive ideas for FM digital natives

Firstly, unlike the first waves of digitalization, the latest technological advances have not been created by a few large industry players. PropTech initiatives have been driven by an abundance of start-ups, financed by venture capital from private, corporate and institutional sources. This leads to a much wider range of ideas and improvements that have been developed to market maturity. From there, the chance that a number of disruptive ideas will break through, is higher than ever. Secondly, the next generation of FM professionals and FM customers are digital natives and less bound to the traditional mantra of "how things have always been done". Thirdly, technological advances, once accepted and in use, generate further breakthrough practices in many (if not all) different categories of FM services. As FM is a collection of many different service types, the impact on FM in general can only be significant if multiple sub-services are radically changed.

#### Linking the physical and the digital world

Are these market developments enough to provoke a major change in the FM jobs' landscape and impact overall FM efficiency? I would suggest that they will bring about change but not radically. It should not be forgotten that building-related services such as FM deal with physical things and not just data. This has not changed with increased digitalization. One of the main challenges is therefore to link the physical world with the digital one and vice versa. A "digital twin" is the terminology for this vision, but it is quite misleading if we look at today's reality. The so-called "digital twins" of today are far from being 1:1 images of real buildings. They may be either very BASIC representations (comparable to the way a five-year-old draws a house), be quite detailed but OUTDATED (such as many design drawings or BIM models), or CHAOTIC, consisting of a plethora of different representations (drawings, models, images from multiple technical systems such as building automation, alarm systems, CAFM systems, real-time video images, various IoT systems, etc.).

#### /////

It is clear that BASIC representations have very little value for digitalization. Yet, this is the current standard situation for existing building stock. FM services deal with complete portfolios of buildings, the majority of which are already built. The effort to create (good) digital twins of existing portfolios is one of the key challenges to achieving the full value of digitalization in the real estate industry.

#### Maintaining data needs effort

With the OUTDATED scenario the question is whether the effort to maintain those representations is less than the benefits to be achieved. If specialist manual work is required to up-date and maintain a BIM model, so that low-wage manual work during the operation of the building can be replaced by automation, it is not obvious whether this really pays off.

#### Newer buildings lack structured data management

The CHAOTIC scenario is quite commonly experienced with recently built buildings, and a source of major disappointment regarding the added value that can be achieved from digitalization. Many suppliers of the different systems and representations claim that they are providing "the" digital twin. But they do not recognize that their representations are close to worthless if they are not linked to each other, if they do not share common terminology standards or if they require specialist manual intervention to keep their data up to date. In other words, only systems that provide open data interfaces, that rely on a common, standard terminology and that have an ability to efficiently maintain data accuracy over time can contribute to a true digital twin as the basis for more efficient and more digitalized FM services.

#### Hard work is ahead of us to capture the promise of digitalization

In summary, while technological advances and new digital solutions appear in many service categories and their acceptance increases, the fundamental problem of creating and maintaining a good data representation of the building is largely unsolved. For existing buildings, the question is how to create this data with minimal effort. For newer buildings, even if most of the data is available, it is spread over too many individual systems that do not speak the same language, do not talk to each other, and do not update themselves. There is still a lot of hard work ahead for the industry to capture the promise of digitalization, and it's definitely not achieved by installing yet more sensors in every building.



IVO ANGEHRN Manager and Digitalization Expert, Drees & Sommer Switzerland

# Realising building performance through the experience of people.

From 2021 into 2022, the pandemic has accelerated the adoption of technologies to support remote working and placed added value on activities that support the health and wellbeing of building users, and make the office, factory or educational establishment a place that people want to occupy.

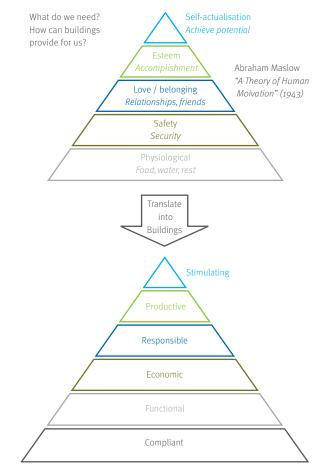
In parallel, the climate crisis and net zero carbon ambitions of organisations across all sectors has raised the profile of asset and facility management activities that seek to optimise the use of resources, and the creation of social value is a clearly defined and explicit target outcome for many public, private and third sector organisations.

With a changing social, economic and environmental landscape, it is important for those with responsibility for property assets at all stages of the property life cycle to adopt a multi-dimensional and people-centric approach to assessing performance.

There is also a well-established awareness within the property and facility management industry that the effectiveness of building occupiers is directly determined by the way the building is managed and operated. The industry is also mature in terms of the certifications and accreditations that rely on taking a snapshot of the systems, infrastructure and technologies in place.

Finally, there is both an increasing body of stakeholders with an interest in the way property assets are managed throughout their life cycle, and an increasing number of ways by which the value of a property asset to its occupier can be measured. These trends demand a fresh look at property asset performance.

The climate is therefore right for the introduction of a new, simple to operate, multi-dimensional International Building Operations Standard (IBOS) the holistic approach to reaching building performance through the experience of people.



#### Purpose of IBOS

The purpose of IBOS is to support organisations that wish to measure the operational performance of their property assets in a consistent manner – irrespective of the type of property or its location. The standard cuts across asset types and geographic boundaries.

Efficient and effective asset performance is contingent on accurate and timely data being available, and that data must look at multiple facets of performance simultaneously – such as utilisation, cost in use, and environmental performance.

IBOS adds another dimension – the user experience – and in doing so reaches beyond the more traditional technical aspects of operational performance that have become tried and tested over many decades.

Introducing the user experience into the framework for measuring the operational performance of assets sets IBOS apart from all other methodologies. By reflecting the needs and perceptions of users in a simple but unique approach to performance assessment, RICS has captured the zeitgeist. IBOS introduces the occupier dimension as a separate consideration when assessing overall property performance, it recognises that the technical performance of an asset also impinges on the experience of the user. For example, consider how alternative approaches to space utilisation, maintenance, cleaning or life cycle replacement can impact directly or indirectly on the ability of a workplace to effectively support the needs of the occupier.

### By focusing on specific dimensions of performance, entitled 'pillars', IBOS is designed to: > Be easy to use

- > Capture a sufficiently broad range of data to deliver a rounded picture of operational performance
- > Enable benchmarking of performance across a portfolio or between portfolios
- > Create a core body of knowledge of asset performance that can be augmented by users according to their particular requirements, asset types etc
- > Identify a range of performance indicators that should be considered, rather than confirming the precise level of performance that is appropriate.

The last point is very important. While the desired performance measures selected by users will have regard to factors such as the prevailing legislative framework, good practice guidelines and of course the type of property asset and its location, IBOS provides insights to help arrive at the optimum balance of performance across many indicators. The common bond that integrates many performance indicators is the experience of the user.



PAUL BAGUST Head of Property Standards RICS

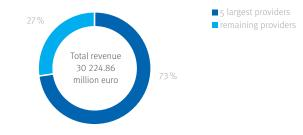
Overview of European FM Providers participating in the survey

The following pie charts provide an overview of the total revenue and number of employees of the European FM providers that participated in this report.

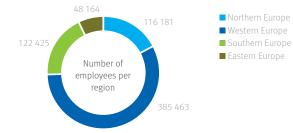
#### TOTAL REVENUE OF PROVIDERS IN EUROPE<sup>1</sup>



#### TOTAL REVENUE OF THE LARGEST PROVIDERS IN EUROPE<sup>1</sup>



#### TOTAL NUMBER OF EMPLOYEES OF PROVIDERS IN EUROPE<sup>1</sup>



The charts on the left clearly show that the majority of the revenues of the FM companies participating in this survey are generated in Western Europe. The number of employees is also highest in this region compared to the other regions in Europe.

One reason for this could possibly be that there are fewer large, integrated providers in Southern Europe; instead, there are many smaller FM providers that do not meet the criteria for participation in this report. This means that they are either only active in one European country or do not offer a wide range and variety of FM services – or both.

Furthermore, the chart on the right shows that the five largest FM providers generate 73% of the revenue, while the other 16 providers together account for 27% of the revenue. This clearly shows that there are a few big players in the European FM market, but at the same time there are many small providers.

<sup>1</sup>Only providers that participated in the survey are listed

#### FACILITY MANAGEMENT SERVICES REVENUE IN EUROPE (IN MILLION EURO)

ISS <sup>1</sup>	6 761.33								
SPIE SA <sup>5</sup>	6 120.00								
CBRE Global Workplace Solutions <sup>2</sup>	3 840.59								
ECS <sup>4</sup>	2 791.65								
Atalian Global Services	2 445.61								
Dussmann Group	1 675.00					1			1
Vebego International V.A.	1 268.00			1		1			1
WISAG	1 239.30			1		1			1
Bouygues Energies & Services	1 085.00					1			
Gegenbauer Holding SE & Co. KG	787.50								
Klüh Service Management GmbH	680.19								
FR Sauter AG Schweiz	488.00								
B+N Facility Services	277.50								
Armonia	272.00								
Gemmo spa	142.20								
Globe Williams International	141.00								
BUILDING SUPPORT SERVICES	81.22								
MACE (Operate Group) <sup>3</sup>	70.33								
OKIN FACILITY	40.00								
First Facility	12.33								
AGT FACILITY MANAGEMENT SA	6.10								
		0.00	1 000.00	2 000.00	3 000.00	4 000.00	5 000.00	6 000.00	7 000.00

<sup>1</sup>Values have been converted from DKK to EUR at the exchange rate on 01.07.21

<sup>2</sup>Values have been converted from USD to EUR at the exchange rate on 01.07.21

<sup>3</sup>Values have been converted from GBP to EUR at the exchange rate on 01.07.21

<sup>4</sup>Revenues of the ECS members are included here (among others Okin and Wisag, which are also part of this report)

pproximate revenues in multi-technical services for facilities, infrastructure and energy

#### REVENUE IN NORTHERN EUROPE (IN MILLION EURO)

ISS <sup>1</sup>	3 051.21	
Atalian Global Services	700.06	
Bouygues Energies & Services	230.00	
SPIE SA <sup>5</sup>	225.00	
Dussmann Group	105.00	
ECS <sup>4</sup>	72.80	
MACE (Operate Group) <sup>3</sup>	57.58	
FR Sauter AG Schweiz	43.00	
Armonia	38.00	
Globe Williams International	8.80	
WISAG	7.60	
Vebego International V.A.	0.00	
Gegenbauer Holding SE & Co. KG	0.00	
Klüh Service Management GmbH	0.00	
B+N Facility Services	0.00	
Gemmo spa	0.00	
BUILDING SUPPORT SERVICES	0.00	
OKIN FACILITY	0.00	
First Facility	0.00	
AGT FACILITY MANAGEMENT SA	0.00	
CBRE Global Workplace Solutions <sup>2</sup>	N/A	

#### REVENUE IN WESTERN EUROPE (IN MILLION EURO)

SPIE SA <sup>5</sup>	5 690.00	
ISS <sup>1</sup>	2 664.11	
ECS <sup>4</sup>	2 329.50	
Atalian Global Services	1 467.57	
Vebego International V.A.	1 268.00	
WISAG	1 227.20	
Dussmann Group	961.00	
Bouygues Energies & Services	840.00	
Gegenbauer Holding SE & Co. KG	771.10	
Klüh Service Management GmbH	639.51	
FR Sauter AG Schweiz	376.00	
Armonia	207.00	
BUILDING SUPPORT SERVICES	38.95	
Globe Williams International	9.60	
MACE (Operate Group) <sup>3</sup>	8.69	
Gemmo spa	4.02	
B+N Facility Services	0.00	
OKIN FACILITY	0.00	
First Facility	0.00	
AGT FACILITY MANAGEMENT SA	0.00	
CBRE Global Workplace Solutions <sup>2</sup>	N/A	

<sup>1</sup>Values have been converted from DKK to EUR at the exchange rate on 01.07.21

<sup>2</sup>Values have been converted from USD to EUR at the exchange rate on 01.07.21

<sup>3</sup>Values have been converted from GBP to EUR at the exchange rate on 01.07.21

<sup>4</sup>Revenues of the ECS members are included here (among others Okin and Wisag, which are also part of this report)

proximate revenues in multi-technical services for facilities, infrastructure and energy

#### REVENUE IN EASTERN EUROPE (IN MILLION EURO)

ECS <sup>4</sup>	309.50
B+N Facility Services	277.50
SPIE SA <sup>5</sup>	205.00
Atalian Global Services	190.12
Dussmann Group	73.00
Globe Williams International	41.50
OKIN FACILITY	40.00
ISS <sup>1</sup>	39.33
BUILDING SUPPORT SERVICES	37.98
FR Sauter AG Schweiz	17.00
Gegenbauer Holding SE & Co. KG	12.40
First Facility	10.32
Klüh Service Management GmbH	9.40
Bouygues Energies & Services	5.00
WISAG	3.40
MACE (Operate Group) <sup>3</sup>	1.39
Gemmo spa	0.05
Vebego International V.A.	0.00
Armonia	0.00
AGT FACILITY MANAGEMENT SA	0.00
CBRE Global Workplace Solutions <sup>2</sup>	N/A

#### REVENUE IN SOUTHERN EUROPE (IN MILLION EURO)

ISS <sup>1</sup>	1 006.69	
Dussmann Group	536.00	
Gemmo spa	138.13	
Atalian Global Services	87.86	
Globe Williams International	81.10	
ECS <sup>4</sup>	79.85	
FR Sauter AG Schweiz	52.00	
Klüh Service Management GmbH	31.28	
Armonia	27.00	
Bouygues Energies & Services	10.00	
AGT FACILITY MANAGEMENT SA	6.10	
BUILDING SUPPORT SERVICES	4.29	
Gegenbauer Holding SE & Co. KG	4.00	
MACE (Operate Group) <sup>3</sup>	2.68	
First Facility	2.02	
WISAG	1.10	
SPIE SA⁵	0.00	
Vebego International V.A.	0.00	
B+N Facility Services	0.00	
OKIN FACILITY	0.00	
CBRE Global Workplace Solutions <sup>2</sup>	N/A	

<sup>1</sup>Values have been converted from DKK to EUR at the exchange rate on 01.07.21

<sup>2</sup>Values have been converted from USD to EUR at the exchange rate on 01.07.21

<sup>3</sup>Values have been converted from GBP to EUR at the exchange rate on 01.07.21

<sup>4</sup>Revenues of the ECS members are included here (among others Okin and Wisag, which are also part of this report)

proximate revenues in multi-technical services for facilities, infrastructure and energy

#### EMPLOYEES IN EUROPE

ISS <sup>1</sup>	194 505					
ECS <sup>4</sup>	135 000					
Atalian Global Services	97 848					
Dussmann Group	48 887					
SPIE SA <sup>5</sup>	42 300					
Vebego International V.A.	34 091					
WISAG	33 650					
Klüh Service Management GmbH	24 299					
CBRE Global Workplace Solutions <sup>2</sup>	22 000					
Gegenbauer Holding SE & Co. KG	18 045					
Armonia	15 000					
Globe Williams International	13 150					
B+N Facility Services	9 830					
BUILDING SUPPORT SERVICES	2 980					
OKIN FACILITY	2 900					1
FR Sauter AG Schweiz	2 432					1
Gemmo spa	750					
MACE (Operate Group) <sup>3</sup>	413					
First Facility	184					
AGT FACILITY MANAGEMENT SA	30					1
Bouygues Energies & Services	N/A					1
		0	50 000	100 000	150 000	200 000

<sup>1</sup>Values have been converted from DKK to EUR at the exchange rate on 01.07.21

<sup>2</sup>Values have been converted from USD to EUR at the exchange rate on 01.07.21

<sup>3</sup>Values have been converted from GBP to EUR at the exchange rate on 01.07.21

<sup>4</sup>Revenues of the ECS members are included here (among others Okin and Wisag, which are also part of this report)

<sup>5</sup>Approximate revenues in multi-technical services for facilities, infrastructure and energy

#### **EMPLOYEES IN NORTHERN EUROPE**

ISS <sup>1</sup>	63 935	
Atalian Global Services	26 800	
ECS <sup>4</sup>	20 000	
SPIE SA <sup>5</sup>	2 000	
Dussmann Group	1 582	
Armonia	800	
Globe Williams International	580	
MACE (Operate Group) <sup>3</sup>	329	
WISAG	150	
Gemmo spa	5	
Vebego International V.A.	0	
Gegenbauer Holding SE & Co. KG	0	
Klüh Service Management GmbH	0	
B+N Facility Services	0	
BUILDING SUPPORT SERVICES	0	
OKIN FACILITY	0	
First Facility	0	
AGT FACILITY MANAGEMENT SA	0	
CBRE Global Workplace Solutions <sup>2</sup>	N/A	
Bouygues Energies & Services	N/A	
FR Sauter AG Schweiz	N/A	

#### EMPLOYEES IN WESTERN EUROPE

ECS <sup>4</sup>	90 000	
ISS <sup>1</sup>	59 093	
Atalian Global Services	54 900	
SPIE SA⁵	38 500	
Vebego International V.A.	34 091	
WISAG	33 200	
Dussmann Group	25 660	
Klüh Service Management GmbH	18 078	
Gegenbauer Holding SE & Co. KG	17 434	
Armonia	12 200	
BUILDING SUPPORT SERVICES	1 580	
Globe Williams International	675	
MACE (Operate Group) <sup>3</sup>	52	
B+N Facility Services	0	
Gemmo spa	0	
OKIN FACILITY	0	
First Facility	0	
AGT FACILITY MANAGEMENT SA	0	
CBRE Global Workplace Solutions <sup>2</sup>	N/A	
Bouygues Energies & Services	N/A	
FR Sauter AG Schweiz	N/A	

<sup>1</sup>Values have been converted from DKK to EUR at the exchange rate on 01.07.21

<sup>3</sup>Values have been converted from GBP to EUR at the exchange rate on 01.07.21

<sup>4</sup>Revenues of the ECS members are included here (among others Okin and Wisag, which are also part of this report)

#### **EMPLOYEES IN EASTERN EUROPE**

ECS <sup>4</sup>	10 000	
Atalian Global Services	9 920	
B+N Facility Services	9 830	
Globe Williams International	4 245	
Dussmann Group	4 140	
OKIN FACILITY	2 900	
ISS <sup>1</sup>	1 819	
SPIE SA <sup>5</sup>	1 800	
Klüh Service Management GmbH	1 502	
BUILDING SUPPORT SERVICES	1 207	
Gegenbauer Holding SE & Co. KG	390	
WISAG	250	
First Facility	149	
MACE (Operate Group) <sup>3</sup>	12	
Vebego International V.A.	0	
Armonia	0	
Gemmo spa	0	
AGT FACILITY MANAGEMENT SA	0	
CBRE Global Workplace Solutions <sup>2</sup>	N/A	
Bouygues Energies & Services	N/A	
FR Sauter AG Schweiz	N/A	

#### **EMPLOYEES IN SOUTHERN EUROPE**

ISS <sup>1</sup>	69 658	
Dussmann Group	17 505	
ECS <sup>4</sup>	15 000	
Globe Williams International	7 650	
Atalian Global Services	6 228	
Klüh Service Management GmbH	3 090	
Armonia	2 000	
Gemmo spa	745	
Gegenbauer Holding SE & Co. KG	221	
BUILDING SUPPORT SERVICES	193	
WISAG	50	
First Facility	35	
AGT FACILITY MANAGEMENT SA	30	
MACE (Operate Group) <sup>3</sup>	20	
SPIE SA <sup>5</sup>	0	
Vebego International V.A.	0	
B+N Facility Services	0	
OKIN FACILITY	0	
CBRE Global Workplace Solutions <sup>2</sup>	N/A	
Bouygues Energies & Services	N/A	
FR Sauter AG Schweiz	N/A	

<sup>1</sup>Values have been converted from DKK to EUR at the exchange rate on 01.07.21

<sup>2</sup>Values have been converted from USD to EUR at the exchange rate on 01.07.21

<sup>3</sup>Values have been converted from GBP to EUR at the exchange rate on 01.07.21

<sup>4</sup>Revenues of the ECS members are included here (among others Okin and Wisag, which are also part of this report)

Company Profiles of European FM Providers participating in the survey

# AGT FACILITY MANAGEMENT SA

Athens, Greece Name of parent company: AGT Engineering & Operations Service Group www.agtgroup.gr Currency of provided values: EUR



#### FM REVENUE

Revenue (in million EUR)	2019	2020
Worldwide	4.41	6.10
Europe	4.00	6.10
Northern Europe	0.00	0.00
Western Europe	0.00	0.00
Eastern Europe	0.00	0.00
Southern Europe	4.00	6.10

#### EMPLOYEES PER REGION

Employees	2019	2020
Worldwide	35	30
Europe	35	30
Northern Europe	0	0
Western Europe	0	0
Eastern Europe	0	0
Southern Europe	35	30

#### TOTAL REVENUE PER REGION, 2020



#### WORLD GEOGRAPHICAL PRESENCE

Also active in

Africa	-
Asia	_
Australia	_
North America	_
Central America	_
South America	_

All figures refer to the FM sector only, unless otherwise indicated Revenue values have been rounded

#### AGT FACILITY MANAGEMENT SA

		FINANCIAL		SPA	CE & INFRASTRU	CTURE		PEOPLE & ORGANIZATION							
		FM Revenue 2020 (In million EUR)	Space	Outdoor	Cleaning	Workplace	Primary activity specific	HGSS&E	Hospitality	ICT	Logistics	Business Support	Organization specific	Sustainability	
	Denmark	0.00													
	Estonia	0.00													
	Finland	0.00													
	Iceland	0.00													
NORTHERN	Ireland	0.00													
EUROPE	Lativia	0.00													
LUKUL	Lithuania	0.00													
	Norway	0.00													
	Sweden	0.00													
	United Kingdom	0.00													
	Sum	0.00													
	Austria	0.00													
	Belgium	0.00													
	France	0.00													
	Germany	0.00													
WESTERN	Liechtenstein	0.00													
EUROPE	Luxembourg	0.00													
LONOTE	Monaco	0.00													
	Netherlands	0.00													
	Switzerland	0.00													
	Sum	0.00													
	Belarus	0.00													
	Bulgaria	0.00													
	Czech Republic	0.00													
	Hungary	0.00													
EASTERN	Moldova	0.00													
EUROPE	Poland	0.00													
EUROPE	Romania	0.00													
	Russia	0.00													
	Slovakia	0.00													
	Ukraine	0.00													
	Sum	0.00													
	Albania	0.00													
	Bosnia and Herzegovina	0.00													
	Croatia	0.00													
	Greece	3.00													
	Italy	1.30													
	Kosovo	0.00													
SOUTHERN	Malta	0.00													
EUROPE	Montenegro	0.00													
LUNUFL	North Macedonia	0.00													
	Portugal	0.00													
	Serbia	0.00													
	Slovenia	0.00													
	Spain	1.80													
	Turkey	0.00													
	Sum	6.10													
	Total FM Revenue Europe	6.10													

Insourcing rate of offered services: □ Service is not offered ■ 0 % ■ 25 % ■ 50 % ■ 75 % ■ 100 %

Revenue values have been rounded

# ARMONIA

Paris, France Name of parent company: SOFINORD www.groupe-armonia.com Currency of provided values: EUR

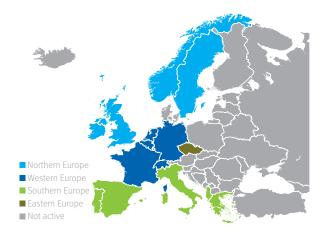
#### FM REVENUE

**.ARMONIA** 

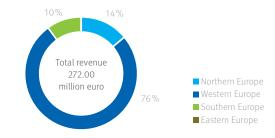
Revenue (in million EUR)	2019	2020
Worldwide	305.00	275.00
Europe	297.50	272.00
Northern Europe	25.00	38.00
Western Europe	251.00	207.00
Eastern Europe	N/A	N/A
Southern Europe	22.00	27.00

#### EMPLOYEES PER REGION

Employees	2019	2020
Worldwide	16 000	16 000
Europe	15 000	15 000
Northern Europe	800	800
Western Europe	12 200	12 200
Eastern Europe	N/A	N/A
Southern Europe	2 000	2 000



#### TOTAL REVENUE PER REGION, 2020



#### WORLD GEOGRAPHICAL PRESENCE

Also active in

Africa	1
Asia	_
Australia	-
North America	1
Central America	_
South America	_

All figures refer to the FM sector only, unless otherwise indicated Revenue values have been rounded

		FINANCIAL		SPAC	CE & INFRASTRUC	TURE		PEOPLE & ORGANIZATION							
		FM Revenue 2020 (In million EUR)	Space	Outdoor	Cleaning	Workplace	Primary activity specific	HGSS&E	Hospitality	ICT	Logistics	Business Support	Organization specific	Sustainabili	
	Denmark	0.00													
	Estonia	0.00													
	Finland	0.00													
	Iceland	0.00													
RTHERN	Ireland	3.00													
ROPE	Lativia	0.00													
KUPE	Lithuania	0.00													
	Norway	N/A													
	Sweden	N/A													
	United Kingdom	35.00													
	Sum	38.00													
	Austria	0.00													
	Belgium	5.00													
	France	195.00													
	Germany	N/A													
STERN	Liechtenstein	0.00													
ROPE	Luxembourg	0.00													
RUPE	Monaco	0.00													
	Netherlands	7.00													
	Switzerland	N/A													
	Sum	207.00													
	Belarus	0.00													
	Bulgaria	0.00													
	Czech Republic	N/A													
	Hungary	0.00													
	Moldova	0.00													
STERN	Poland	0.00													
ROPE	Romania	0.00													
	Russia	0.00													
	Slovakia														
	Ukraine	0.00													
		0.00													
	Sum	0.00													
	Albania	N/A													
	Bosnia and Herzegovina														
	Croatia	0.00													
	Greece	N/A													
	Italy	N/A													
	Kosovo	0.00													
UTHERN	Malta	0.00													
ROPE	Montenegro	0.00													
	North Macedonia	0.00													
	Portugal	2.00													
	Serbia	0.00													
	Slovenia	0.00													
	Spain	25.00													
	Turkey	0.00													
	Sum	27.00													

Insourcing rate of offered services: 🗆 Service is not offered 🔳 0 % 🔳 25 % 📕 50 % 📕 75 % 📕 100 %

Revenue values have been rounded

DREES & SOMMER | RICS | EUROPEAN FM PROVIDER REPORT 22

# ATALIAN GLOBAL SERVICES



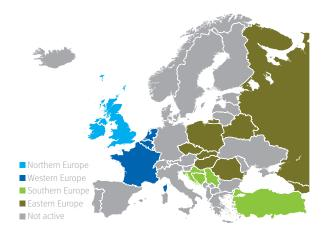
Paris, France Name of parent company: La Financiere Atalian www.atalian.com Currency of provided values: EUR

#### FM REVENUE

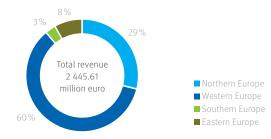
Revenue (in million EUR)	2019	2020
Worldwide	3 059.00	2 808.81
Europe	2 603.48	2 445.61
Northern Europe	797.20	700.06
Western Europe	1 522.82	1 467.57
Eastern Europe	201.15	190.12
Southern Europe	82.31	87.86

#### EMPLOYEES PER REGION

Employees	2019	2020
Worldwide	137 000	131 000
Europe	107 530	97 848
Northern Europe	28 000	26 800
Western Europe	56 000	54 900
Eastern Europe	14 250	9 920
Southern Europe	9 280	6 228



#### TOTAL REVENUE PER REGION, 2020



#### WORLD GEOGRAPHICAL PRESENCE

#### Also active in

Africa	1
Asia	1
Australia	-
North America	1
Central America	-
South America	_

All figures refer to the FM sector only, unless otherwise indicated Revenue values have been rounded

#### ATALIAN GLOBAL SERVICES

		FINANCIAL SPACE & INFRASTRUCTURE							PEOPLE & ORGANIZATION							
		FM Revenue 2020 (In million EUR)	Space	Outdoor	Cleaning	Workplace	Primary activity specific	HGSS&E	Hospitality	ICT	Logistics	Business Support	Organization specific	Sustainabilit		
	Denmark	0.00														
	Estonia	0.00														
	Finland	0.00														
	Iceland	0.00														
ORTHERN	Ireland	4.50														
IROPE	Lativia	0.00														
KUFL	Lithuania	0.00														
	Norway	0.00														
	Sweden	0.00														
	United Kingdom	695.56														
	Sum	700.06														
	Austria	0.00														
	Belgium	106.86														
	France	1 290.15														
	Germany	0.00														
STERN	Liechtenstein	0.00														
ROPE	Luxembourg	19.80														
	Monaco	0.00														
	Netherlands	50.76														
	Switzerland	0.00														
	Sum	1 467.57														
	Belarus	3.85														
	Bulgaria	0.00														
	Czech Republic	86.62														
	Hungary	14.32														
STERN	Moldova	0.00														
ROPE	Poland	23.09														
	Romania	13.84														
	Russia	19.69														
	Slovakia	28.72														
	Ukraine	0.00														
	Sum	190.12														
	Albania	0.00														
	Bosnia and Herzegovina	1.24														
	Croatia	28.34														
	Greece	0.00														
	Italy	0.00														
	Kosovo	0.00														
UTHERN	Malta	0.00														
ROPE	Montenegro	0.00														
	North Macedonia	0.00														
	Portugal	0.00														
	Serbia	11.88														
	Slovenia	0.00														
	Spain	0.00														
	Turkey	46.40														
	Sum	87.86														
	Total FM Revenue Europe	2 445.61														

# **B+N FACILITY SERVICES**



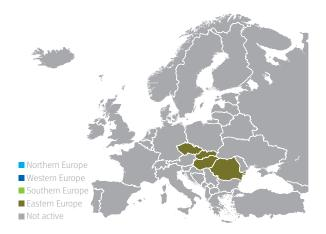
Budapest, Hungary Name of parent company: B+N Referencia Zrt. www.bnref.hu Currency of provided values: EUR

#### FM REVENUE

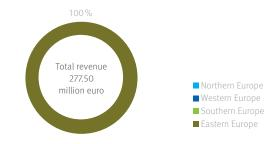
Revenue (in million EUR)	2019	2020
Worldwide	-	277.50
Europe	_	277.50
Northern Europe	-	0.00
Western Europe	_	0.00
Eastern Europe	-	277.50
Southern Europe	_	0.00

#### EMPLOYEES PER REGION

Employees	2019	2020
Worldwide	-	9 830
Europe	_	9 830
Northern Europe	-	0
Western Europe	_	0
Eastern Europe	-	9 830
Southern Europe	_	0



#### TOTAL REVENUE PER REGION, 2020



#### WORLD GEOGRAPHICAL PRESENCE

Also active in

Africa	-
Asia	_
Australia	_
North America	_
Central America	_
South America	_

All figures refer to the FM sector only, unless otherwise indicated Revenue values have been rounded

#### **B+N FACILITY SERVICES**

		FINANCIAL		SPAG	CE & INFRASTRUC	TURE		PEOPLE & ORGANIZATION						
		FM Revenue 2020 (In million EUR)	Space	Outdoor	Cleaning	Workplace	Primary activity specific	HGSS&E	Hospitality	ICT	Logistics	Business Support	Organization specific	Sustainabili
	Denmark	0.00												
	Estonia	0.00												
	Finland	0.00												
	Iceland	0.00												
RTHERN	Ireland	0.00												
ROPE	Lativia	0.00												
NOTE	Lithuania	0.00												
	Norway	0.00												
	Sweden	0.00												
	United Kingdom	0.00												
	Sum	0.00												
	Austria	0.00												
	Belgium	0.00												
	France	0.00												
	Germany	0.00												
STERN	Liechtenstein	0.00												
ROPE	Luxembourg	0.00												
NOTE	Monaco	0.00												
	Netherlands	0.00												
	Switzerland	0.00												
	Sum	0.00												
	Belarus	0.00												
	Bulgaria	0.00												
	Czech Republic	40.00												
	Hungary	200.00												
CTEDN	Moldova	0.00												
STERN	Poland	0.00												
ROPE	Romania	15.50												
	Russia	0.00												
	Slovakia	22.00												
	Ukraine	0.00												
	Sum	277.50												
	Albania	0.00												
	Bosnia and Herzegovina	0.00												
	Croatia													
	Greece	0.00												
	Italy	0.00												
	Kosovo	0.00												
UTHERN	Malta	0.00												
ROPE	Montenegro	0.00												
	North Macedonia	0.00												
	Portugal	0.00												
	Serbia	0.00												
	Slovenia	0.00												
	Spain	0.00												
	Turkey	0.00												
	Sum	0.00												

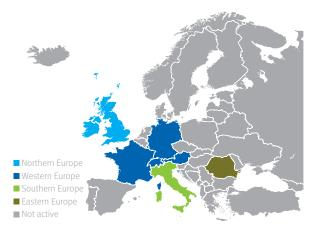
Insourcing rate of offered services: □ Service is not offered ■ 0 % ■ 25 % ■ 50 % ■ 75 % ■ 100 %

Revenue values have been rounded

# BOUYGUES ENERGIES & SERVICES



Paris, France Name of parent company: Bouygues Construction www.bouygues-es.com Currency of provided values: EUR



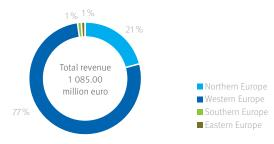
#### FM REVENUE

Revenue (in million EUR)	2019	2020
Worldwide	N/A	N/A
Europe	1 055.00	1 085.00
Northern Europe	230.00	230.00
Western Europe	825.00	840.00
Eastern Europe	0.00	5.00
Southern Europe	0.00	10.00

#### EMPLOYEES PER REGION

Employees	2019	2020
Worldwide	21 263	21 780
Europe	N/A	N/A
Northern Europe	N/A	N/A
Western Europe	N/A	N/A
Eastern Europe	N/A	N/A
Southern Europe	N/A	N/A

#### TOTAL REVENUE PER REGION, 2020



#### WORLD GEOGRAPHICAL PRESENCE



All figures refer to the FM sector only, unless otherwise indicated Revenue values have been rounded

#### **BOUYGUES ENERGIES & SERVICES**

		FINANCIAL		SPA	CE & INFRASTRU	CTURE				PEO	PLE & ORGANIZ	ATION		
		FM Revenue 2020 (In million EUR)	Space	Outdoor	Cleaning	Workplace	Primary activity specific	HGSS&E	Hospitality	ICT	Logistics	Business Support	Organization specific	Sustainabilit
	Denmark	0.00												
	Estonia	0.00												
	Finland	0.00												
	Iceland	0.00												
ORTHERN	Ireland	20.00												
JROPE	Lativia	0.00												
NOTE	Lithuania	0.00												
	Norway	0.00												
	Sweden	0.00												
	United Kingdom	210.00												
	Sum	230.00												
	Austria	5.00												
	Belgium	0.00												
	France	460.00												
	Germany	45.00												
ESTERN	Liechtenstein	10.00												
IROPE	Luxembourg	0.00												
INCOLE	Monaco	0.00												
	Netherlands	0.00												
	Switzerland	320.00												
	Sum	840.00												
	Belarus	0.00												
	Bulgaria	0.00												
	Czech Republic	0.00												
	Hungary	0.00												
STERN	Moldova	0.00												
JROPE	Poland	0.00												
IROPE	Romania	5.00												
	Russia	0.00												
	Slovakia	0.00												
	Ukraine	0.00												
	Sum	5.00												
	Albania	0.00												
	Bosnia and Herzegovina	0.00												
	Croatia	0.00												
	Greece	0.00												
	Italy	10.00												
	Kosovo	0.00												
	Malta	0.00												
UTHERN		0.00												
ROPE	Montenegro													
	North Macedonia	0.00												
	Portugal Serbia	0.00												
	Slovenia													
		0.00												
	Spain	0.00												
	Turkey	0.00												
	Sum	10.00												

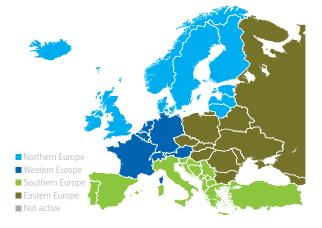
Insourcing rate of offered services: □ Service is not offered ■ 0 % ■ 25 % ■ 50 % ■ 75 % ■ 100 %

Revenue values have been rounded

# CBRE GLOBAL WORKPLACE SOLUTIONS



London, England Name of parent company: CBRE Group, Inc www.cbre.com Currency of provided values: USD<sup>1</sup>



#### FM REVENUE

Revenue (in million EUR) <sup>1</sup>	2019	2020
Worldwide	11 953.00	12 911.67
Europe	3 966.33 <sup>2</sup>	3 840.59
Northern Europe	N/A	N/A
Western Europe	N/A	N/A
Eastern Europe	N/A	N/A
Southern Europe	N/A	N/A

#### EMPLOYEES PER REGION

Employees	2019	2020
Worldwide	56 000	57 900
Europe	23 483²	22 000
Northern Europe	N/A	N/A
Western Europe	N/A	N/A
Eastern Europe	N/A	N/A
Southern Europe	N/A	N/A

#### TOTAL REVENUE PER REGION, 2020



#### WORLD GEOGRAPHICAL PRESENCE

Also active in Africa / Asia / Australia / North America / Central America / South America /

<sup>2</sup>Converted from USD to EUR at an exchange rate of 0,84390 EUR per USD (date: 01.07.2021) <sup>2</sup>Figures for EMEA (incl. Middle East, Africa) All figures refer to the FM sector only, unless otherwise indicated Revenue values have been rounded

#### CBRE GLOBAL WORKPLACE SOLUTIONS

		FINANCIAL		SPAC	E & INFRASTRUC	TURE		PEOPLE & ORGANIZATION						
		FM Revenue 2020 (In million EUR)	Space	Outdoor	Cleaning	Workplace	Primary activity specific	HGSS&E	Hospitality	ICT	Logistics	Business Support	Organization specific	Sustainabili
	Denmark	N/A												
	Estonia	N/A												
	Finland	N/A												
	Iceland	N/A												
RTHERN	Ireland	N/A												
ROPE	Lativia	N/A												
	Lithuania	N/A												
	Norway	N/A												
	Sweden	N/A												
	United Kingdom	N/A												
	Sum	N/A												
	Austria	N/A												
	Belgium	N/A												
	France	N/A												
	Germany	N/A												
STERN	Liechtenstein	N/A												
ROPE	Luxembourg	N/A												
NOTE	Monaco	N/A												
	Netherlands	N/A												
	Switzerland	N/A												
	Sum	N/A												
	Belarus	N/A												
	Bulgaria	N/A												
	Czech Republic	N/A												
	Hungary	N/A												
CTEDN	Moldova	N/A												
STERN	Poland	N/A												
ROPE	Romania	N/A												
	Russia	N/A												
	Slovakia	N/A												
	Ukraine	N/A												
	Sum	N/A												
	Albania	N/A											_	
	Bosnia and Herzegovina	N/A N/A												
	Croatia	N/A N/A												
	Greece	N/A N/A												-
	Italy	N/A N/A												
														-
	Kosovo	N/A												
UTHERN	Malta	N/A												
ROPE	Montenegro	N/A												
	North Macedonia	N/A												
	Portugal	N/A												
	Serbia	N/A												
	Slovenia	N/A												
	Spain	N/A												
	Turkey	N/A												
	Sum	N/A 3841.00												

Insourcing rate of offered services: □ Service is not offered ■ 0 % ■ 25 % ■ 50 % ■ 75 % ■ 100 %

Revenue values have been rounded

# DUSSMANN GROUP



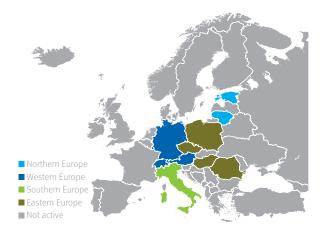
Berlin, Germany Name of parent company: Dussmann Group www.dussmanngroup.com Currency of provided values: EUR

#### FM REVENUE

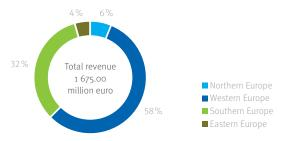
Revenue (in million EUR)	2019	2020
Worldwide	1 781.00	1 698.00
Europe	1 693.00	1 675.00
Northern Europe	85.00	105.00
Western Europe	930.00	961.00
Eastern Europe	87.00	73.00
Southern Europe	591.00	536.00

#### EMPLOYEES PER REGION

Employees	2019	2020
Worldwide	58 139	53 465
Europe	50 442	48 887
Northern Europe	1 590	1 582
Western Europe	27 049	25 660
Eastern Europe	4 326	4 140
Southern Europe	17 477	17 505



#### TOTAL REVENUE PER REGION, 2020



#### WORLD GEOGRAPHICAL PRESENCE

Also active in

Africa	-
Asia	1
Australia	-
North America	_
Central America	-
South America	_

All figures refer to the FM sector only, unless otherwise indicated Revenue values have been rounded

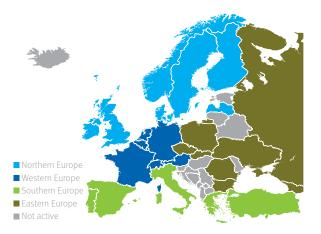
		FINANCIAL         SPACE & INFRASTRUCTURE         PEOPLE & ORGANIZATION										ATION				
		FM Revenue 2020 (In million EUR)	Space	Outdoor	Cleaning	Workplace	Primary activity specific	HGSS&E	Hospitality	ICT	Logistics	Business Support	Organization specific	Sustainabili		
	Denmark	0.00														
	Estonia	N/A														
	Finland	0.00														
	Iceland	0.00														
ORTHERN	Ireland	0.00														
JROPE	Lativia	0.00														
NOT E	Lithuania	N/A														
	Norway	0.00														
	Sweden	0.00														
	United Kingdom	0.00														
	Sum	105.00														
	Austria	N/A														
	Belgium	0.00														
	France	0.00														
	Germany	N/A														
ESTERN	Liechtenstein	0.00														
JROPE	Luxembourg	N/A														
	Monaco	0.00														
	Netherlands	0.00														
	Switzerland	N/A														
	Sum	961.00														
	Belarus	0.00														
	Bulgaria	0.00														
	Czech Republic	N/A														
	Hungary	N/A														
STERN	Moldova	0.00														
IROPE	Poland	N/A														
NOTE	Romania	N/A														
	Russia	0.00														
	Slovakia	0.00														
	Ukraine	0.00														
	Sum	73.00														
	Albania	0.00														
	Bosnia and Herzegovina	0.00														
	Croatia	0.00														
	Greece	0.00														
	Italy	N/A														
	Kosovo	0.00														
UTHERN	Malta	0.00														
ROPE	Montenegro	0.00														
	North Macedonia	0.00														
	Portugal	0.00														
	Serbia	0.00														
	Slovenia	0.00														
	Spain	0.00														
	Turkey	0.00														
	Sum	536.00														
	Total FM Revenue Europe	1675.00														

DUSSMANN GROUP



# EUROPEAN CUSTOMER SYNERGY S.A. (ECS)

Brussels, Belgium Name of parent company: European Customer Synergy S.A. (ECS) www.ecsynergy.eu Currency of provided values: EUR



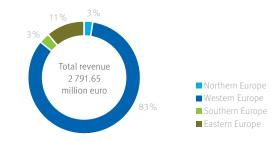
#### FM REVENUE

Revenue (in million EUR) <sup>1</sup>	2019	2020
Worldwide	3 900.00	2 800.00
Europe	3 900.00	2 791.65
Northern Europe	60.00	72.80
Western Europe	3 500.00	2 329.50
Eastern Europe	40.50	309.50
Southern Europe	189.00	79.85

#### EMPLOYEES PER REGION

Employees	2019	2020
Worldwide	135 000	135 000
Europe	135 000	135 000
Northern Europe	20 000	20 000
Western Europe	90 000	90 000
Eastern Europe	10 000	10 000
Southern Europe	15 000	15 000

#### TOTAL REVENUE PER REGION, 2020



#### WORLD GEOGRAPHICAL PRESENCE

Also active in

Africa	-
Asia	_
Australia	-
North America	_
Central America	-
South America	_

All figures refer to the FM sector only, unless otherwise indicated Revenue values have been rounded

#### EUROPEAN CUSTOMER SYNERGY S.A. (ECS)

		FINANCIAL		SPAC	E & INFRASTRUC	TURE				PEO	PLE & ORGANIZ	ATION		
		FM Revenue 2020 (In million EUR)	Space	Outdoor	Cleaning	Workplace	Primary activity specific	HGSS&E	Hospitality	ICT	Logistics	Business Support	Organization specific	Sustainabilit
	Denmark	1.60												
	Estonia	0.00												
	Finland	1.70												
	Iceland	0.00												
RTHERN	Ireland	31.00												
ROPE	Lativia	N/A												
KUPE	Lithuania	0.00												
	Norway	1.00												
	Sweden	4.50												
	United Kingdom	33.00												
	Sum	72.80												
	Austria	32.50												
	Belgium	93.00												
	France	923.00												
	Germany	1 200.00												
		0.00												
STERN	Liechtenstein													
ROPE	Luxembourg	18.00												
	Monaco	0.00												
	Netherlands	62.00												
	Switzerland	1.00												
	Sum	2 329.50												
	Belarus	0.00												
	Bulgaria	3.00												
	Czech Republic	26.00												
	Hungary	0.00												
STERN	Moldova	0.00												
ROPE	Poland	9.00												
NOTE	Romania	1.00												
	Russia	263.00												
	Slovakia	3.00												
	Ukraine	4.50												
	Sum	309.50												
	Albania	0.00												
	Bosnia and Herzegovina	0.00												
	Croatia	0.00												
	Greece	12.60												
	Italy	61.00												
	Kosovo	0.00												
UTHERN	Malta	0.00												
ROPE	Montenegro	0.00												
	North Macedonia	0.00												
	Portugal	0.25												
	Serbia	0.00												
	Slovenia	0.00												
	Spain	6.00												
	Turkey	N/A												
	Sum	79.85												
	Total FM Revenue Europe	2 791.65												

DREES & SOMMER | RICS | EUROPEAN FM PROVIDER REPORT 34

# FIRST FACILITY



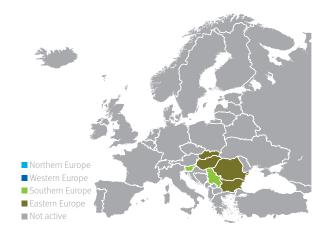
Slovakia, Bratislava Name of parent company: First Facility-Slovakia, s.r.o. www.first-facility.com Currency of provided values: EUR

#### FM REVENUE

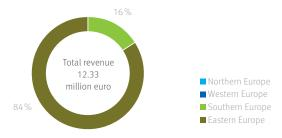
Revenue (in million EUR)	2019	2020
Worldwide	10.78	12.33
Europe	10.78	12.33
Northern Europe	0.00	0.00
Western Europe	0.00	0.00
Eastern Europe	9.10	10.32
Southern Europe	1.70	2.02

#### EMPLOYEES PER REGION

Employees	2019	2020
Worldwide	178	184
Europe	178	184
Northern Europe	0	0
Western Europe	0	0
Eastern Europe	148	149
Southern Europe	30	35



#### TOTAL REVENUE PER REGION, 2020



#### WORLD GEOGRAPHICAL PRESENCE

Also active in

Africa	-
Asia	_
Australia	_
North America	_
Central America	_
South America	_

All figures refer to the FM sector only, unless otherwise indicated Revenue values have been rounded

		FINANCIAL		SPA	CE & INFRASTRU	TURE		PEOPLE & ORGANIZATION							
		FM Revenue 2020 (In million EUR)	Space	Outdoor	Cleaning	Workplace	Primary activity specific	HGSS&E	Hospitality	ICT	Logistics	Business Support	Organization specific	Sustainabilit	
	Denmark	0.00													
	Estonia	0.00													
	Finland	0.00													
	Iceland	0.00													
ORTHERN	Ireland	0.00													
UROPE	Lativia	0.00													
SKOL	Lithuania	0.00													
	Norway	0.00													
	Sweden	0.00													
	United Kingdom	0.00													
	Sum	0.00													
	Austria	0.00													
	Belgium	0.00													
	France	0.00													
	Germany	0.00													
ECTEDN	Liechtenstein	0.00													
ESTERN	Luxembourg	0.00													
JROPE	Monaco	0.00													
	Netherlands	0.00													
	Switzerland	0.00													
	Sum	0.00													
	Belarus	0.00													
	Bulgaria	2.74													
	Czech Republic	0.00													
	Hungary	5.70													
STERN	Moldova	0.00													
JROPE	Poland	0.00													
	Romania	1.08													
	Russia	0.00													
	Slovakia	0.81													
	Ukraine	0.00													
	Sum	10.32													
	Albania	0.00													
	Bosnia and Herzegovina	0.00													
	Croatia	0.00													
	Greece	0.00													
	Italy	0.00													
	Kosovo	0.00													
OUTHERN	Malta	0.00													
JROPE	Montenegro	0.00													
JKUPE	North Macedonia	0.00													
	Portugal	0.00													
	Serbia	1.73													
	Slovenia	0.29													
	Spain														
		0.00													
	Turkey	0.00													
	Sum	2.02													
	Total FM Revenue Europe	12.33													

# GEGENBAUER HOLDING SE & CO. KG

Gegenbauer Gebäude. Service. Menschen. Berlin, Germany Name of parent company: – www.gegenbauer.de Currency of provided values: EUR

# Northern Europe Southern Europe Eastern Europe Bastern Europe Not active

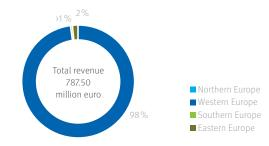
# FM REVENUE

Revenue (in million EUR)	2019	2020
Worldwide	767.70	787.50
Europe	767.70	787.50
Northern Europe	0.00	0.00
Western Europe	748.50	771.10
Eastern Europe	13.70	12.40
Southern Europe	5.50	4.00

# EMPLOYEES PER REGION

Employees	2019	2020
Worldwide	18 581	18 045
Europe	18 581	18 045
Northern Europe	0	0
Western Europe	17 951	17 434
Eastern Europe	399	390
Southern Europe	231	221

# TOTAL REVENUE PER REGION, 2020



## WORLD GEOGRAPHICAL PRESENCE

Also active in

Africa	-
Asia	_
Australia	_
North America	_
Central America	_
South America	_

All figures refer to the FM sector only, unless otherwise indicated Revenue values have been rounded

# GEGENBAUER HOLDING SE & CO. KG

		FINANCIAL		SPAC	CE & INFRASTRUC	TURE		PEOPLE & ORGANIZATION							
		FM Revenue 2020 (In million EUR)	Space	Outdoor	Cleaning	Workplace	Primary activity specific	HGSS&E	Hospitality	ICT	Logistics	Business Support	Organization specific	Sustainabilit	
	Denmark	0.00													
	Estonia	0.00													
	Finland	0.00													
	Iceland	0.00													
RTHERN	Ireland	0.00													
ROPE	Lativia	0.00													
NOT E	Lithuania	0.00													
	Norway	0.00													
	Sweden	0.00													
	United Kingdom	0.00													
	Sum	0.00													
	Austria	0.00													
	Belgium	0.00													
	France	0.00													
	Germany	N/A													
STERN	Liechtenstein	0.00													
ROPE	Luxembourg	N/A													
NOTE	Monaco	0.00													
	Netherlands	0.00													
	Switzerland	0.00													
	Sum	771.10													
	Belarus	0.00													
	Bulgaria	0.00													
	Czech Republic	0.00													
	Hungary	0.00													
CTEDN	Moldova	0.00													
STERN	Poland	N/A													
ROPE	Romania	0.00													
	Russia	0.00													
	Slovakia	0.00													
	Ukraine	0.00													
	Sum	12.40													
	Albania	0.00													
	Bosnia and Herzegovina	0.00													
	Croatia	0.00													
	Greece														
		0.00													
	Italy	0.00													
	Kosovo	0.00													
UTHERN	Malta	0.00													
ROPE	Montenegro	0.00													
	North Macedonia	0.00													
	Portugal	0.00													
	Serbia	0.00													
	Slovenia	0.00													
	Spain	0.00													
	Turkey	N/A													
	Sum	4.00													

Insourcing rate of offered services: □ Service is not offered ■ 0 % ■ 25 % ■ 50 % ■ 75 % ■ 100 %

Revenue values have been rounded

# GEMMO SPA



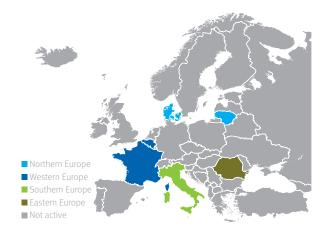
Arcugnano (Vicenza), Italy Name of parent company: Gemmo Holding spa www.gemmo.com Currency of provided values: EUR

# FM REVENUE

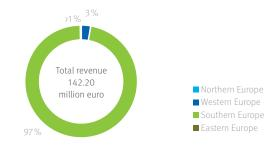
Revenue (in million EUR)	2019	2020
Worldwide	145.00	142.84
Europe	143.00	142.20
Northern Europe	4.00	0.00
Western Europe	2.00	4.02
Eastern Europe	1.00	0.05
Southern Europe	136.00	138.13

# EMPLOYEES PER REGION

Employees	2019	2020
Worldwide	740	750
Europe	730	750
Northern Europe	30	5
Western Europe	0	0
Eastern Europe	0	0
Southern Europe	710	745



TOTAL REVENUE PER REGION, 2020



## WORLD GEOGRAPHICAL PRESENCE

Also active in

Africa	1
Asia	_
Australia	_
North America	_
Central America	_
South America	_

All figures refer to the FM sector only, unless otherwise indicated Revenue values have been rounded

		FINANCIAL SPACE & INFRASTRUCTURE PEOPLE & ORGANIZATION													
		FM Revenue 2020 (In million EUR)	Space	Outdoor	Cleaning	Workplace	Primary activity specific	HGSS&E	Hospitality	ICT	Logistics	Business Support	Organization specific	Sustainabilit	
	Denmark	N/A													
	Estonia	0.00													
	Finland	0.00													
	Iceland	0.00													
ORTHERN	Ireland	0.00													
JROPE	Lativia	0.00													
NOTE	Lithuania	N/A							Ì						
	Norway	0.00													
	Sweden	0.00													
	United Kingdom	0.00													
	Sum	0.00													
	Austria	0.00													
	Belgium	1.67													
	France	2.35													
	Germany	0.00													
CTEDN	Liechtenstein	0.00													
STERN	Luxembourg	0.00													
ROPE	Monaco	0.00													
	Netherlands	0.00													
	Switzerland	0.00													
	Sum	4.02													
	Belarus	0.00													
	Bulgaria	0.00													
	Czech Republic	0.00													
	Hungary	0.00													
STERN	Moldova	0.00													
IROPE	Poland	0.00													
	Romania	0.05													
	Russia	0.00													
	Slovakia	0.00													
	Ukraine	0.00													
	Sum	0.05													
	Albania	0.00													
	Bosnia and Herzegovina	0.00													
	Croatia	0.00													
	Greece	0.00													
	Italy	138.13													
	Kosovo	0.00													
UTHERN	Malta	0.00													
ROPE	Montenegro	0.00													
NUL	North Macedonia	0.00													
	Portugal	0.00													
	Serbia	0.00													
	Slovenia	0.00													
	Spain	0.00													
	Turkey	0.00													
	Sum	138.13													
	Total FM Revenue Europe	138.13													



# GLOBE WILLIAMS

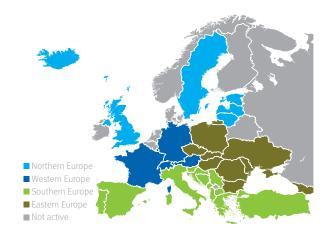
Melbourne, Australia Name of parent company: Globe Williams PTY-LTD www.globewilliams.com Currency of provided values: EUR

## FM REVENUE

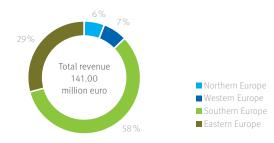
Revenue (in million EUR)	2019	2020		
Worldwide	248.00	375.00		
Europe	98.00	141.00		
Northern Europe	6.50	8.80		
Western Europe	7.90	9.60		
Eastern Europe	29.60	41.50		
Southern Europe	54.00	81.10		

# EMPLOYEES PER REGION

Employees	2019	2020
Worldwide	25 860	27 215
Europe	≈ 12 000	13 150
Northern Europe	≈ 500	580
Western Europe	≈ 600	675
Eastern Europe	≈ 3 800	4 245
Southern Europe	≈7100	7 650



# TOTAL REVENUE PER REGION, 2020



## WORLD GEOGRAPHICAL PRESENCE

Also active in

Africa	1
Asia	<ul> <li>Image: A second s</li></ul>
Australia	1
North America	_
Central America	-
South America	_

All figures refer to the FM sector only, unless otherwise indicated Revenue values have been rounded

# GLOBE WILLIAMS INTERNATIONAL

		FINANCIAL SPACE & INFRASTRUCTURE							PEOPLE & ORGANIZATION							
		FM Revenue 2020 (In million EUR)	Space	Outdoor	Cleaning	Workplace	Primary activity specific	HGSS&E	Hospitality	ICT	Logistics	Business Support	Organization specific	Sustainabilit		
	Denmark	0.00														
	Estonia	1.40														
	Finland	0.00														
	Iceland	0.60														
ORTHERN	Ireland	0.00														
ROPE	Lativia	0.80														
NOTE	Lithuania	0.90														
	Norway	0.00														
	Sweden	0.90														
	United Kingdom	4.20														
	Sum	8.80														
	Austria	0.80														
	Belgium	0.60														
	France	1.40														
	Germany	4.40														
CTEDN	Liechtenstein	0.00														
STERN	Luxembourg	0.00														
ROPE																
	Monaco Netherlands	0.00														
		0.00														
	Switzerland	2.40														
	Sum	9.60														
	Belarus	0.00														
	Bulgaria	6.80														
	Czech Republic	2.20														
	Hungary	2.40														
STERN	Moldova	1.80														
IROPE	Poland	7.40														
	Romania	11.30														
	Russia	0.00														
	Slovakia	2.90														
	Ukraine	6.70														
	Sum	41.50														
	Albania	2.40														
	Bosnia and Herzegovina	0.60														
	Croatia	2.80														
	Greece	29.80														
	Italy	5.90														
	Kosovo	0.00														
UTHERN	Malta	1.20														
ROPE	Montenegro	2.70														
RUPE	North Macedonia	4.80														
	Portugal	4.80														
	Serbia	4.40														
	Slovenia	2.20														
	Spain															
		4.40														
	Turkey	8.40														
	Sum Total FM Revenue Europe	81.00 141.00														

# ISS



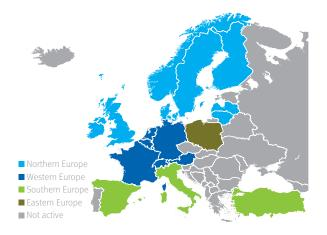
Denmark, Copenhagen Name of parent company: ISS A/S www.issworld.com Currency of provided values: DKK<sup>1</sup>

# FM REVENUE

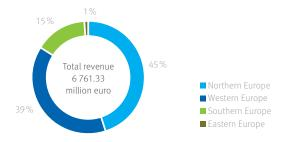
<b>Revenue</b> (in million EUR) <sup>1</sup>	2019	2020		
Worldwide	10 448.83	9 389.80		
Europe	7 407.23	6 761.33		
Northern Europe	3 371.87	3 051.21		
Western Europe	2 896.22	2 664.11		
Eastern Europe	39.35	39.33		
Southern Europe	1 100.01	1 006.69		

# EMPLOYEES PER REGION

Employees	2019	2020
Worldwide	471 056	378 946
Europe	209 320	194 505
Northern Europe	70 983	63 935
Western Europe	66 763	59 093
Eastern Europe	2 161	1 819
Southern Europe	69 413	69 658



TOTAL REVENUE PER REGION, 2020



### WORLD GEOGRAPHICAL PRESENCE

Also active in

Africa	-
Asia	1
Australia	1
North America	1
Central America	_
South America	_

All figures refer to the FM sector only, unless otherwise indicated Revenue values have been rounded

<sup>1</sup>Converted from DKK to EUR at an exchange rate of 0,13448 EUR per DKK (date: 01.07.2021)

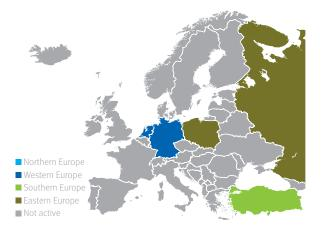
		FINANCIAL		SPAG	CE & INFRASTRUC	TURE		PEOPLE & ORGANIZATION						
		FM Revenue 2020 (In million EUR)	Space	Outdoor	Cleaning	Workplace	Primary activity specific	HGSS&E	Hospitality	ICT	Logistics	Business Support	Organization specific	Sustainabilit
	Denmark	481.61												
	Estonia	0.00												
	Finland	412.91												
	Iceland	0.00												
ORTHERN	Ireland	74.93												
JROPE	Lativia	0.62												
SILOTE	Lithuania	7.34												
	Norway	398.24												
	Sweden	366.72												
	United Kingdom	1 308.85												
	Sum	3 051.21												
	Austria	260.35												
	Belgium	332.99												
	France	423.90												
	Germany	738.66												
ESTERN	Liechtenstein	0.00												
JROPE	Luxembourg	22,93												
	Monaco	0.00												
	Netherlands	174.44												
	Switzerland	710.84												
	Sum	2 664.11												
	Belarus	0.00												
	Bulgaria	0.00												
	Czech Republic	0.00												
	Hungary	0.00												
STERN	Moldova	0.00												
ROPE	Poland	39.33												
IRUPE	Romania	0.00												
	Russia	0.00												
	Slovakia	0.00												
	Ukraine	0.00												
	Sum	39.33												
	Albania	0.00												
	Bosnia and Herzegovin													
	Croatia	0.00												
	Greece	0.00												
	Italy	77.27												
	Kosovo	0.00												
UTHERN	Malta	0.00												
ROPE	Montenegro	0.00												
RUPE	North Macedonia	0.00												
	Portugal	0.00												
	Serbia	0.00												
	Slovenia	0.00												
	Spain	567.58												
	Turkey	361.84												
	Sum	1006.69												
	Total FM Revenue Europ													

DREES & SOMMER | RICS | EUROPEAN FM PROVIDER REPORT 44

# KLÜH SERVICE MANAGEMENT GMBH



Duesseldorf, Germany Name of parent company: – www.klueh.de Currency of provided values: EUR



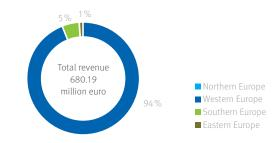
# FM REVENUE

Revenue (in million EUR)	2019	2020				
Worldwide	851.76	807.08				
Europe	709.05 680					
Northern Europe	0.00	0.00				
Western Europe	666.69	639.51				
Eastern Europe	9.86	9.40				
Southern Europe	32.50	31.28				

# EMPLOYEES PER REGION

Employees	2019	2020
Worldwide	52 598	49 341
Europe	25 105	24 299
Northern Europe	0	0
Western Europe	20 368	18 078
Eastern Europe	1 475	1 502
Southern Europe	3 262	3 090

# TOTAL REVENUE PER REGION, 2020



## WORLD GEOGRAPHICAL PRESENCE

Also active in

Africa	-
Asia	1
Australia	-
North America	_
Central America	_
South America	-

All figures refer to the FM sector only, unless otherwise indicated Revenue values have been rounded

		FINANCIAL SPACE & INFRASTRUCTURE							PEOPLE & ORGANIZATION							
		FM Revenue 2020 (In million EUR)	Space	Outdoor	Cleaning	Workplace	Primary activity specific	HGSS&E	Hospitality	ICT	Logistics	Business Support	Organization specific	Sustainabilit		
	Denmark	0.00														
	Estonia	0.00														
	Finland	0.00														
	Iceland	0.00														
ORTHERN	Ireland	0.00														
JROPE	Lativia	0.00														
JILOT E	Lithuania	0.00														
	Norway	0.00														
	Sweden	0.00														
	United Kingdom	0.00														
	Sum	0.00														
	Austria	0.00														
	Belgium	0.00														
	France	0.00														
	Germany	631.32														
ESTERN	Liechtenstein	0.00														
JROPE	Luxembourg	0.00														
NOT L	Monaco	0.00														
	Netherlands	8.20														
	Switzerland	0.00														
	Sum	639.51														
	Belarus	0.00														
	Bulgaria	0.00														
	Czech Republic	0.00														
	Hungary	0.00														
CTEDN	Moldova	0.00														
STERN	Poland	8.03														
IROPE	Romania	0.00														
	Russia	1.37														
	Slovakia	0.00														
	Ukraine	0.00														
	Sum	9.40														
	Albania	0.00														
	Bosnia and Herzegovina	0.00														
	Croatia															
	Greece	0.00														
	Italy	0.00														
	Kosovo	0.00														
UTHERN	Malta	0.00														
ROPE	Montenegro	0.00														
	North Macedonia	0.00														
	Portugal	0.00														
	Serbia	0.00														
	Slovenia	0.00														
	Spain	0.00														
	Turkey	31.28														
	Sum	31.28														

Insourcing rate of offered services: □ Service is not offered ■ 0 % ■ 25 % ■ 50 % ■ 75 % ■ 100 %

Revenue values have been rounded

# MACE (OPERATE GROUP)

London, UK Name of parent company: MACE Group LIMITED www.macegroup.com Currency of provided values: GBP<sup>1</sup>

# Northern Europe Southern Europe Eastern Europe Eastern Europe Not active

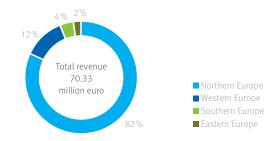
# FM REVENUE

Revenue (in million EUR) <sup>1</sup>	2019	2020
Worldwide	166.28	141.86
Europe	89.00	70.33
Northern Europe	69.29	57.58
Western Europe	12.59	8.69
Eastern Europe	2.32	1.39
Southern Europe	4.80	2.68

# EMPLOYEES PER REGION

Employees	2019	2020
Worldwide	1 013	981
Europe	449	413
Northern Europe	363	329
Western Europe	54	52
Eastern Europe	14	12
Southern Europe	18	20

# TOTAL REVENUE PER REGION, 2020



# WORLD GEOGRAPHICAL PRESENCE



All figures refer to the FM sector only, unless otherwise indicated Revenue values have been rounded



MACE	(OPERATE	GROUP)
------	----------	--------

		FINANCIAL SPACE & INFRASTRUCTURE							PEOPLE & ORGANIZATION							
		FM Revenue 2020 (In million EUR)**	Space	Outdoor	Cleaning	Workplace	Primary activity specific	HGSS&E	Hospitality	ICT	Logistics	Business Support	Organization specific	Sustainabilit		
	Denmark	0.12														
	Estonia	0.00														
	Finland	0.00														
	Iceland	0.00														
ORTHERN	Ireland	0.59														
ROPE	Lativia	0.00														
NOTE	Lithuania	0.00														
	Norway	0.01														
	Sweden	0.19														
	United Kingdom	56.67														
	Sum	57.58														
	Austria	0.31														
	Belgium	0.56														
	France	2.37														
	Germany	2.66														
STERN	Liechtenstein	0.00														
ROPE	Luxembourg	0.22														
NOT L	Monaco	0.00														
	Netherlands	1.70														
	Switzerland	0.87														
	Sum	8.69														
	Belarus	0.00														
	Bulgaria	0.00														
	Czech Republic	0.12														
	Hungary	0.00														
CTEDN	Moldova	0.00														
STERN	Poland	1.27														
ROPE	Romania	0.00														
	Russia	0.00														
	Slovakia	0.00														
	Ukraine	0.00														
	Sum	1.39														
	Albania	0.00														
	Bosnia and Herzegovina	0.00														
	Croatia	0.00														
	Greece	0.00														
	Italy	1.06														
	Kosovo	0.00														
UTHERN	Malta	0.00														
ROPE	Montenegro North Macedonia	0.00														
	Portugal Serbia	0.29														
	Slovenia	0.00														
	Spain	1.32 0.00														
	Turkey															
	Sum Total FM Revenue Europe	2.68 70.33														

Insourcing rate of offered services: 🗆 Service is not offered 🔳 0 % 🔳 25 % 📕 50 % 📕 75 % 📕 100 %

Revenue values have been rounded

# OKIN FACILITY

# **OKIN** FACILITY

Prague, Czech Republic Name of parent company: OKIN FACILITY www.okinfacility.eu Currency of provided values: EUR

# FM REVENUE

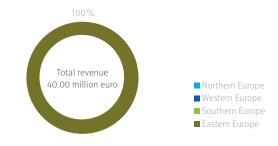
Revenue (in million EUR)	2019	2020
Worldwide	N/A	N/A
Europe	N/A	40.00
Northern Europe	N/A	0.00
Western Europe	N/A	0.00
Eastern Europe	N/A	40.00
Southern Europe	N/A	0.00

# EMPLOYEES PER REGION

Employees	2019	2020
Worldwide	2 900	3 000
Europe	2 900	3 000
Northern Europe	0	0
Western Europe	0	0
Eastern Europe	2 900	3 000
Southern Europe	0	0



TOTAL REVENUE PER REGION, 2020



## WORLD GEOGRAPHICAL PRESENCE

Also active in

Africa	-
Asia	_
Australia	_
North America	_
Central America	_
South America	_

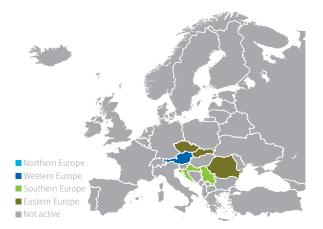
All figures refer to the FM sector only, unless otherwise indicated Revenue values have been rounded

		FINANCIAL		SPA	CE & INFRASTRU	TURE		PEOPLE & ORGANIZATI			ATION	/ION		
		FM Revenue 2020 (In million EUR)	Space	Outdoor	Cleaning	Workplace	Primary activity specific	HGSS&E	Hospitality	ICT	Logistics	Business Support	Organization specific	Sustainabilit
	Denmark	0.00												
	Estonia	0.00												
	Finland	0.00												
	Iceland	0.00												
RTHERN	Ireland	0.00												
ROPE	Lativia	0.00												
KUFL	Lithuania	0.00												
	Norway	0.00												
	Sweden	0.00												
	United Kingdom	0.00												
	Sum	0.00												
	Austria	0.00												
	Belgium	0.00												
	France	0.00												
	Germany	0.00												
ESTERN	Liechtenstein	0.00												
ROPE	Luxembourg	0.00												
	Monaco	0.00												
	Netherlands	0.00												
	Switzerland	0.00												
	Sum	0.00												
	Belarus	0.00												
	Bulgaria	3.00												
	Czech Republic	26.00												
	Hungary	0.00												
STERN	Moldova	0.00												
ROPE	Poland	2.50												
NUFL	Romania	1.00												
	Russia	0.00												
	Slovakia	3.00												
	Ukraine	4.50												
	Sum	40.00												
	Albania													
		0.00												
	Bosnia and Herzegovina	0.00												
	Croatia	0.00												
	Greece	0.00												
	Italy	0.00												
	Kosovo	0.00												
UTHERN	Malta	0.00												
ROPE	Montenegro	0.00												
	North Macedonia	0.00												
	Portugal	0.00												
	Serbia	0.00												
	Slovenia	0.00												
	Spain	0.00												
	Turkey	0.00												
	Sum	0.00												
	Total FM Revenue Europe	40.00												

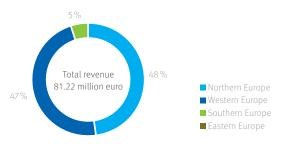
# REIWAG BUILDING SUPPORT SERVICES



Vienna, Austria Name of parent company: REIWAG FACILITY SERVICES GmbH www.reiwag.com Currency of provided values: EUR



TOTAL REVENUE PER REGION, 2020



### WORLD GEOGRAPHICAL PRESENCE

Also active in

Africa	-
Asia	_
Australia	-
North America	_
Central America	-
South America	_

All figures refer to the FM sector only, unless otherwise indicated Revenue values have been rounded

# FM REVENUE

Revenue (in million EUR)	2019	2020
Worldwide	82.50	81.22
Europe	82.50	81.22
Northern Europe	0.00	0.00
Western Europe	38.86	38.95
Eastern Europe	39.29	37.98
Southern Europe	4.35	4.29

# EMPLOYEES PER REGION

Employees	2019	2020
Worldwide	2 866	2 980
Europe	2 866	2 980
Northern Europe	0	0
Western Europe	1 550	1 580
Eastern Europe	1 124	1 207
Southern Europe	192	193

		FINANCIAL		SPAG	CE & INFRASTRUC	TURE		PEOPLE & ORGANIZATION						
		FM Revenue 2020 (In million EUR)	Space	Outdoor	Cleaning	Workplace	Primary activity specific	HGSS&E	Hospitality	ICT	Logistics	Business Support	Organization specific	Sustainability
	Denmark	0.00												
	Estonia	0.00												
	Finland	0.00												
	Iceland	0.00												
NORTHERN	Ireland	0.00												
EUROPE	Lativia	0.00												
LONGIL	Lithuania	0.00												
	Norway	0.00												
	Sweden	0.00												
	United Kingdom	0.00												
	Sum	0.00												
	Austria	38.95												
	Belgium	0.00												
	France	0.00												
	Germany	0.00												
WESTERN	Liechtenstein	0.00												
EUROPE	Luxembourg	0.00												
	Monaco	0.00												
	Netherlands	0.00												
	Switzerland	0.00												
	Sum	38.95												
	Belarus	0.00												
	Bulgaria	0.00												
	Czech Republic	17.89												
	Hungary	0.00												
EASTERN	Moldova	0.00												
EUROPE	Poland	0.00												
	Romania	19.12												
	Russia	0.00												
	Slovakia	0.97												
	Ukraine	0.00												
	Sum	37.98												
	Albania	0.00												
	Bosnia and Herzegovina	0.00												
	Croatia	4.01												
	Greece	0.00												
	Italy	0.00												
	Kosovo	0.00												
SOUTHERN	Malta	0.00												
EUROPE	Montenegro	0.00												
	North Macedonia	0.00												
	Portugal	0.00												
	Serbia	0.27												
	Slovenia	0.00												
	Spain	0.00												
	Turkey	0.00												
	Sum	4.29												
	Total FM Revenue Europe	81.22	Incourcing rate o	f offered services.	Convico is not (	offered	25 <sup>0</sup> / ■50 <sup>0</sup> / ■	75 % 100 %				D	ovonuo valuos h	ave been rounded

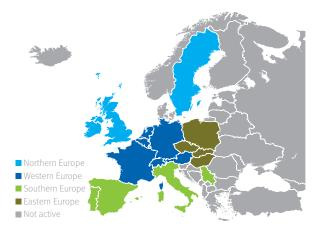
Insourcing rate of offered services: □ Service is not offered ■ 0 % ■ 25 % ■ 50 % ■ 75 % ■ 100 %

Revenue values have been rounded

# FR SAUTER AG SCHWEIZ



Basel, Switzerland Name of parent company: – www.sauter-fm.com Currency of provided values: EUR



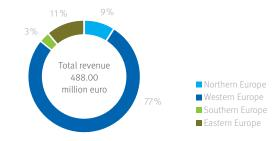
# FM REVENUE

Revenue (in million EUR)	2019	2020
Worldwide	461.00	488.00
Europe	461.00	488.00
Northern Europe	44.00	43.00
Western Europe	363.00	376.00
Eastern Europe	20.00	17.00
Southern Europe	34.00	52.00

# EMPLOYEES PER REGION

Employees	2019	2020
Worldwide	2 490	2 432
Europe	2 490	2 432
Northern Europe	N/A	N/A
Western Europe	N/A	N/A
Eastern Europe	N/A	N/A
Southern Europe	N/A	N/A

# TOTAL REVENUE PER REGION, 2020



## WORLD GEOGRAPHICAL PRESENCE

Also active in

Africa	-
Asia	_
Australia	-
North America	_
Central America	_
South America	_

All figures refer to the FM sector only, unless otherwise indicated Revenue values have been rounded

		FINANCIAL		SPAG	CE & INFRASTRU	TURE		PEOPLE & ORGANIZATION			ATION			
		FM Revenue 2020 (In million EUR)	Space	Outdoor	Cleaning	Workplace	Primary activity specific	HGSS&E	Hospitality	ICT	Logistics	Business Support	Organization specific	Sustainabilit
	Denmark	0.00												
	Estonia	0.00												
	Finland	0.00												
	Iceland	0.00												
ORTHERN	Ireland	20.00												
JROPE	Lativia	0.00												
NOFL	Lithuania	0.00												
	Norway	0.00												
	Sweden	3.00												
	United Kingdom	20.00												
	Sum	43.00												
	Austria	18.00												
	Belgium	2.00												
	France	22.00												
	Germany	284.00												
COTERN	Liechtenstein	0.00												
ESTERN		0.00												
IROPE	Luxembourg													
	Monaco	0.00												
	Netherlands	10.00												
	Switzerland	40.00												
	Sum	376.00												
	Belarus	0.00												
	Bulgaria	0.00												
	Czech Republic	7.00												
	Hungary	4.00												
STERN	Moldova	0.00												
IROPE	Poland	3.00												
	Romania	0.00												
	Russia	0.00												
	Slovakia	3.00												
	Ukraine	0.00												
	Sum	17.00												
	Albania	0.00												
	Bosnia and Herzegovina	0.00												
	Croatia	0.00												
	Greece	0.00												
	Italy	40.00												
	Kosovo	0.00												
UTHERN	Malta	0.00												
ROPE	Montenegro	0.00												
NUFL	North Macedonia	0.00												
	Portugal	2.00												
	Serbia	3.00												
	Slovenia	0.00												
	Spain	7.00												
	Turkey	0.00												
	Sum Total FM Revenue Europe	52.00 488.00												

DREES & SOMMER | RICS | EUROPEAN FM PROVIDER REPORT 54

# SPIE SA



Cergy-Pontoise Cedex, France Name of parent company: – www.spie.com Currency of provided values: EUR

# Northern Europe Southern Europe Eastern Europe Southern Europe Not active

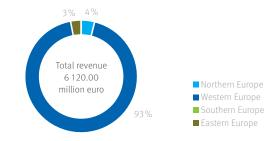
# FM REVENUE

Revenue (in million EUR) <sup>1</sup>	2019	2020
Worldwide	6 900.00	6 600.00
Europe	6 400.00	6 120.00
Northern Europe	N/A	225.00
Western Europe	N/A	5 690.00
Eastern Europe	N/A	205.00
Southern Europe	N/A	0.00

# EMPLOYEES PER REGION

Employees	2019	2020
Worldwide	47 200	45 470
Europe	44 200	42 300
Northern Europe	N/A	2 000
Western Europe	N/A	38 500
Eastern Europe	N/A	1 800
Southern Europe	0	0

# TOTAL REVENUE PER REGION, 2020



### WORLD GEOGRAPHICAL PRESENCE

Also active in	
Africa	1
Asia	1
Australia	1
North America	_
Central America	-
South America	_

<sup>1</sup>Approximate revenues in multi-technical services for facilities, infrastructure and energy

All figures refer to the FM sector only, unless otherwise indicated Revenue values have been rounded

		FINANCIAL		SPAC	CE & INFRASTRUC	TURE		PEOPLE & ORGANIZATION						
		FM Revenue 2020 (In million EUR)	Space	Outdoor	Cleaning	Workplace	Primary activity specific	HGSS&E	Hospitality	ICT	Logistics	Business Support	Organization specific	Sustainabilit
	Denmark	0.00												
	Estonia	0.00												
	Finland	0.00												
	Iceland	0.00												
RTHERN	Ireland	0.00												
ROPE	Lativia	0.00												
NOTE	Lithuania	0.00												
	Norway	0.00												
	Sweden	0.00												
	United Kingdom	N/A												
	Sum	225.00												
	Austria	N/A												
	Belgium	N/A												
	France	N/A												
	Germany	N/A												
STERN	Liechtenstein	0.00												
ROPE	Luxembourg	0.00												
NOTE	Monaco	0.00												
	Netherlands	N/A												
	Switzerland	N/A												
	Sum	5 690.00												
	Belarus	0.00												
	Bulgaria	0.00												
	Czech Republic	N/A												
	Hungary	N/A												
STERN	Moldova	0.00												
	Poland	N/A												
IROPE	Romania	0.00												
	Russia	0.00												
	Slovakia	N/A												
	Ukraine	0.00												
	Sum	205.00												
	Albania	0.00												
	Bosnia and Herzegovina	0.00												
	Croatia	0.00												
	Greece	0.00												
	Italy	0.00												
	Kosovo	0.00												
UTHERN	Malta	0.00												
ROPE	Montenegro	0.00												
RUPE	North Macedonia	0.00												
	Portugal	0.00												
	Serbia	0.00												
	Slovenia	0.00												
	Spain	0.00												
		0.00												
	Turkey													
	Sum	0.00												

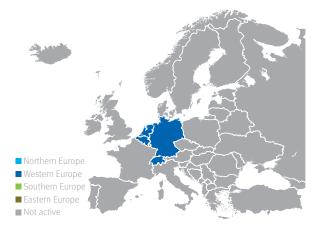
Insourcing rate of offered services: 🗆 Service is not offered 🔳 0 % 🔳 25 % 📕 50 % 📕 75 % 📕 100 %

Revenue values have been rounded

# VEBEGO INTERNATIONAL V.A.



Voerendaal, Netherlands Name of parent company: – www.vebego.com Currency of provided values: EUR



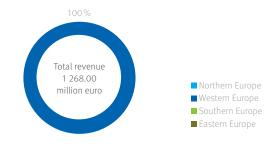
# FM REVENUE

Revenue (in million EUR)	2019	2020
Worldwide	1 231.00	1 268.00
Europe	1 231.00	1 268.00
Northern Europe	0.00	0.00
Western Europe	1 231.00	1 268.00
Eastern Europe	0.00	0.00
Southern Europe	0.00	0.00

# EMPLOYEES PER REGION

Employees	2019	2020
Worldwide	36 118	34 091
Europe	36 118	34 091
Northern Europe	0	0
Western Europe	36 118	34 091
Eastern Europe	0	0
Southern Europe	0	0

# TOTAL REVENUE PER REGION, 2020



### WORLD GEOGRAPHICAL PRESENCE

Also active in

Africa	-
Asia	_
Australia	_
North America	_
Central America	_
South America	_

All figures refer to the FM sector only, unless otherwise indicated Revenue values have been rounded

		FINANCIAL		SPAC	E & INFRASTRUC	TURE		PEOPLE & ORGANIZATION			ATION			
		FM Revenue 2020 (In million EUR)	Space	Outdoor	Cleaning	Workplace	Primary activity specific	HGSS&E	Hospitality	ICT	Logistics	Business Support	Organization specific	Sustainabilit
	Denmark	0.00												
	Estonia	0.00												
	Finland	0.00												
	Iceland	0.00												
ORTHERN	Ireland	0.00												
ROPE	Lativia	0.00												
KUL	Lithuania	0.00												
	Norway	0.00												
	Sweden	0.00												
	United Kingdom	0.00												
	Sum	0.00												
	Austria	0.00												
	Belgium	191.00												
	France	0.00												
	Germany	92.00												
ESTERN														
	Liechtenstein (incl. in CH)	0.00												
ROPE	Luxembourg	0.00												
	Monaco	0.00												
	Netherlands	748.00												
	Switzerland	237.00												
	Sum	1268.00												
	Belarus	0.00												
	Bulgaria	0.00												
	Czech Republic	0.00												
	Hungary	0.00												
STERN	Moldova	0.00												
ROPE	Poland	0.00												
	Romania	0.00												
	Russia	0.00												
	Slovakia	0.00												
	Ukraine	0.00												
	Sum	0.00												
	Albania	0.00												
	Bosnia and Herzegovina	0.00												
	Croatia	0.00												
	Greece	0.00												
	Italy	0.00												
	Kosovo	0.00												
UTHERN	Malta	0.00												
ROPE	Montenegro	0.00												
	North Macedonia	0.00												
	Portugal	0.00												
	Serbia	0.00												
	Slovenia	0.00												
	Spain	0.00												
	Turkey	0.00												
	Sum	0.00												
	Total FM Revenue Europe	1268.00												

# WISAG

(WISAG FACILITY SERVICE HOLDING + WISAG SERVICE HOLDING EUROPA)



Frankfurt, Germany Name of parent company: AVECO www.wisag.de Currency of provided values: EUR

# Northern Europe Southern Europe Eastern Europe Not active

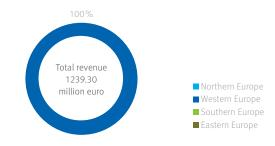
# FM REVENUE

Revenue (in million EUR)	2019	2020
Worldwide	1 232.00	1 239.30
Europe	1 232.00	1 239.30
Northern Europe	6.00	7.60
Western Europe	1 221.00	1 227.20
Eastern Europe	5.00	3.40
Southern Europe	1.00	1.10

# EMPLOYEES PER REGION

Employees	2019	2020
Worldwide	34 500	33 650
Europe	34 500	33 650
Northern Europe	100	150
Western Europe	34 000	33 200
Eastern Europe	350	250
Southern Europe	50	50

# TOTAL REVENUE PER REGION, 2020



# WORLD GEOGRAPHICAL PRESENCE

Also active in

Africa	-
Asia	_
Australia	_
North America	_
Central America	_
South America	_

All figures refer to the FM sector only, unless otherwise indicated Revenue values have been rounded

# WISAG (WISAG FACILITY SERVICE HOLDING + WISAG SERVICE HOLDING EUROPA)

		FINANCIAL		SPAG	CE & INFRASTRUC	CTURE				PEC	OPLE & ORGANIZ	ATION		
		FM Revenue 2020 (In million EUR)	Space	Outdoor	Cleaning	Workplace	Primary activity specific	HGSS&E	Hospitality	ICT	Logistics	Business Support	Organization specific	Sustainability
	Denmark	1.40												
	Estonia	0.00												
	Finland	1.70												
	Iceland	0.00												
NORTHERN	Ireland	0.00												
EUROPE	Lativia	0.00												
LOROTE	Lithuania	0.00												
	Norway	0.70												
	Sweden	3.80												
	United Kingdom	0.00												
	Sum	7.60												
	Austria	32.00												
	Belgium	0.00												
	France	0.00												
	Germany	1 177.00												
WESTERN	Liechtenstein	0.00												
EUROPE	Luxembourg	17.70												
201101 2	Monaco	0.00												
	Netherlands	0.00												
	Switzerland	0.50												
	Sum	1 227.20												
	Belarus	0.00												
	Bulgaria	0.00												
	Czech Republic	0.00												
	Hungary	0.00												
EASTERN	Moldova	0.00												
EUROPE	Poland	3.40												
EUROPE	Romania	0.00												
	Russia	0.00												
	Slovakia	0.00												
	Ukraine	0.00												
	Sum	3.40												
	Albania	0.00												
	Bosnia and Herzegovina	0.00												
	Croatia	0.00												
	Greece	0.00												
	Italy	0.00												
	Kosovo	0.00												
SOUTHERN	Malta	0.00												
		0.00												
EUROPE	Montenegro North Macedonia	0.00												
	Portugal	0.00												
	Serbia	0.00												
	Slovenia	0.00												
	Spain	1.10												
	Turkey	0.00												
	Sum	1.10												
	Total FM Revenue Europe	1 239.30												

DREES & SOMMER | RICS | EUROPEAN FM PROVIDER REPORT 60

# Short Company Profiles of other European FM Providers

Results of desk-based research



DVENIS Driving Asset Performance

ACCIONA SA	Revenue (in million EUR)	2020	West	North	East	South
	Worldwide	6 472.00	1	1	1	1
Madrid, Spain						
www.acciona-service.com	Employees	2020				
Currency of provided values: EUR	Worldwide	38 360				
ADVENIS GROUP	Revenue (in million EUR)	2020	West	North	East	South
	Worldwide	69.60	1	-	-	-
Paris, France						
www.advenis.com	Employees	2020				
Currency of provided values: EUR	Worldwide	300				
APELONA	Revenue (in million EUR)		West	North	East	South
	Worldwide	2 000.00	1	1	1	1
Neu-Isenburg, Germany						
www.apelona.com	Employees					
	Worldwide	20 000				

Cav	<b>rer</b> i	ion

APLEONA HSG Facility Management

CAVERION	Revenue (in million EUR)	2020	West	North	East	South
	Worldwide	2 154.90	1	1	1	-
Vantaa, Finland						
www.caverion.com	Employees	2020				
Currency of provided values: EUR	Worldwide	15 160				

Values have been rounded



CUSHMAN WAKEFIEL

cresa

COOR	Revenue (in million EUR)	2020	V	Vest	North	East	South
	Worldwide	943.75		-	1	-	_
Knarrarnäsgatan, Sweden							
www.coor.se	Employees	2020					
Currency of provided values: SEK <sup>1</sup>	Worldwide	9 1 4 0					

Revenue (in million EUR)	2019	West	North	East	South
Worldwide	253.17	1	1	1	1
Employees	2019				
Worldwide	1 140				
	Worldwide Employees	Worldwide 253.17 Employees 2019	Worldwide 253.17 Employees 2019	Worldwide 253.17 Employees 2019	Worldwide 253.17  Vorldwide 253.17

	CUSHMAN & WAKEFIELD	Revenue (in million EUR)	2020	West	North	East	South
		Worldwide	6 582.42	1	1	1	1
	Chicago, United States						
	www.cushmanwakefield.com	Employees					
LD	Currency of provided values: USD <sup>1</sup>	Worldwide	50 000				



# DORFNER GMBH & CO. KG

Nürnberg, Germany www.dorfner-gruppe.de Currency of provided values: EUR

Revenue (in million EUR)	2020	West	North	East	South
Worldwide	269.00	1	-	1	-
Employees	2019				
Worldwide	5 830				

	EIFFAGE GROUP	Revenue (in million EUR)	2020	West	North	East	South
		Worldwide	16 300.00	1	1	1	1
	Vélizy-Villacoublay, France						
<b>=</b> EIFFAGE	www.eiffageconstruction.com	Employees	2020				
=' EIFFAGE	Currency of provided values: EUR	Worldwide	72 000				
	FACILICOM GROUP	Revenue (in million EUR)	2019	West	North	East	South
		Worldwide	1 255.11	1	1	_	-
	Schiedam, Netherlands				•		
	www.facilicom.com	Employees	2018				
<b>I Facilicom</b> Group	Currency of provided values: EUR	Worldwide	30 157				
	FERROVIAL	Revenue (in million EUR)	2020	West	North	East	South
		Worldwide	6 341.00	-	1		<ul> <li>Image: A second s</li></ul>
	Madrid, Spain						
ferrovial	www.ferrovialservicios.com	Employees	2020				
Terroviut	Currency of provided values: EUR	Worldwide	80 1 20				
	FOUR FM AB	Revenue (in million EUR)		West	North	East	South
		Worldwide	N/A	-	1	-	-
	Örebro, Sweden						
	www.fourfm.com	Employees					
fo⊌r fm	Currency of provided values: EUR	Worldwide	N/A				



GRUPO EULEN	Revenue (in million EUR)	2019	West	North	East	South
	Worldwide	1 585.00	1	1	1	1
Madrid, Spain						
www.eulen.com	Employees	2019				
Currency of provided values: EUR	Worldwide	81 710				
GSH GROUP	Revenue (in million EUR)		West	North	East	South
	Worldwide	N/A	West			Journ
	Wondwide		✓	1		✓
Parsippany, United States						
	Employees					
	<b>Employees</b> Worldwide	N/A				
Parsippany, United States www.gshgroup.com	, .	N/A				



GSH

	Worldwide	14 000.30	1	1	1	1
Chicago, United States						
www.jll.com	Employees	2020				
Currency of provided values: USD <sup>1</sup>	Worldwide	91 000				
currency of provided values. 05D	montamae					



KESZ GROUP	Revenue (in million EUR)	West	North	East	South	
	Worldwide	N/A	1	-	1	1
Budapest, Hungary						
www.kesz.hu	Employees					
	Worldwide	2 000				

<sup>1</sup>Converted into EUR at the exchange rate on 1 July 2021

Values have been rounded



OS

rekeep 🌿

SAMSIC

MITIE	Revenue (in million EUR)	2020	West	North	East	South
	Worldwide	2 524.32	-	1	-	-
London, United Kingdom						
www.mitie.com	Employees	2020				
Currency of provided values: GBP <sup>1</sup>	Worldwide	47 500				
OCS	Revenue (in million EUR)	2020	West	North	East	South
	Worldwide	1 070.72	-	1	-	-
Crawley, United Kingdom				·		
www.ocs.com	Employees	2020				
Currency of provided values: GBP <sup>1</sup>	Worldwide	72 000				
REKEEP	<b>Revenue (in million EUR)</b> Worldwide	<b>2020</b> 1 081.39	West	North	East	South
Predosa, Italy						
www.rekeep.com	Employees	2020				
Currency of provided values: EUR	Worldwide	28 000				
SAMSIC	Revenue (in million EUR)	2020	West	North	East	South
	Worldwide	2 700.00	1	1	1	1
Cesson-Sévigné, France						
www.samsic.com	Employees					
Currency of provided values: EUR	Worldwide	93 000				

<sup>1</sup>Converted into EUR at the exchange rate on 1 July 2021

Values have been rounded



SKANSKA

sodexo

**STRABAG** 

PROPERTY AND FACILITY SERVICES

	Revenue (in million EUR)		West	North	East	South
	Worldwide	N/A	1	-	1	-
Wien, Austria						
www.simacek.com	Employees					
Currency of provided values: EUR	Worldwide	8 000				
SKANSKA AB	Revenue (in million EUR)	2020	West	North	East	South
	Worldwide	15 777.85	-	1	1	-
Stockholm, Sweden						
www.group.skanska.com	Employees	2020				
Currency of provided values CEV1	Worldwide	35 030				
currency of provided values: SEK-	wondwide	55 050				
	Revenue (in million EUR)	2020	West	North	East	South
			West	North	East	South
SODEXO	Revenue (in million EUR)	2020				
Currency of provided values: SEK <sup>1</sup> SODEXO Issy les Moulineaux, France www.sodexo.com	Revenue (in million EUR)	2020				
SODEXO Issy les Moulineaux, France www.sodexo.com	<b>Revenue (in million EUR)</b> Worldwide	<b>2020</b> 19 321.00				
SODEXO	Revenue (in million EUR) Worldwide Employees	<b>2020</b> 19 321.00 <b>2020</b>				
SODEXO Issy les Moulineaux, France www.sodexo.com	Revenue (in million EUR) Worldwide Employees	<b>2020</b> 19 321.00 <b>2020</b>				
SODEXO Issy les Moulineaux, France www.sodexo.com Currency of provided values: EUR	Revenue (in million EUR) Worldwide Employees Worldwide	<b>2020</b> 19 321.00 <b>2020</b>	J	<i>√</i>	<i>J</i>	1

www.strabag.com Currency of provided values: EUR

Worldwide	14 749.74	<ul> <li>Image: A second s</li></ul>
Employees		
Worldwide	74 340	



VINC

FACILITIES

TVO EUROPE	Revenue (in million EUR)		West	North	East	South
	Worldwide	N/A	1	1	1	-
Prague, Czech Republic						
www.tveurope.com	Employees					
	Worldwide	N/A				
VINCI GROUP	Revenue (in million EUR)	2020	West	North	East	South
VINCI GROUP	<b>Revenue (in million EUR)</b> Worldwide	<b>2020</b> 43 234.00	West	North	East	South
VINCI GROUP Rueil-Malmaison Cede, France	. ,		West		East	South
Rueil-Malmaison Cede, France	. ,		West		East	South
VINCI GROUP Rueil-Malmaison Cede, France www.vinci.com Currency of provided values: EUR	Worldwide		West		East	South



# Glossary

Facility services have been categorised and defined according to EN-15221-4<sup>\*</sup>. List of categories is not exhaustive. Refer to EN-15221-4 for exact details.

### Space

Services for the provision of premises, for example by planning and building, purchasing or renting premises, including the administration and management of the premises and their dismantling as well as disposal.

**Categories:** space (premises), building output performance, owner/occupant, asset replacement and refurbishment, building envelope and structural framework, internal room layout and interior fittings, technical building equipment, improving building services, property management, CAFM, portfolio development, property optimisation, maintenance and operation, help desk and janitors, building operation, building construction maintenance, operation of technical building equipment, supply and disposal, energy, water, waste)

### Outdoor

Services relating to the outside area, including the costs of the plot of land, maintenance of parking spaces, gardening, etc.

**Categories:** (outdoor facilities, estate, site, plot, additional space on site, parking spaces)

## Cleaning

Services relating to hygiene and cleanliness, maintaining an appropriate working environment and helping to keep assets in good condition. **Categories:** (cleaning, routing cleaning, special cleaning)

### Workplace

Services related to the working environment, for example provision, installation/assembly and maintenance of furniture and office equipment. **Categories:** (workplace, tenant fit-out, space management, furniture, planting, works of art)

# Primary activity specific

Services that are related to »space and infrastructure« and that are specific to the type or sector of the organisation.

**Categories:** (primary activity specific, main process-related supply and disposal, external workplaces (off-site facilities), maintenance of medical technology (health care))

## HGSS&E

Services that protect assets, the health and the well-being of people against external hazards or internal risks as well as services that protect and contribute to environmental protection and sustainability.

**Categories:** (sterilization (healthcare), health, safety, security and environment (HSSE), health and occupational safety, occupational medicine, security services, personal security, property protection)

# Hospitality

Services that create a friendly working environment where people feel welcome and comfortable.

**Categories:** (environmental protection, hospitality, reception and contact centre, catering and vending machines, meeting rooms and events, work clothes and other textiles, laundry)

### Information and communication technology (ICT)

Services provided with the help of information and communication technologies.

**Categories:** ICT, service desk IT, IT services for end users, information technology for users, client software, on-site support, managed client service, IMAC, packaging and shipping, special client hardware, central and decentralised services, file services, e-mail services, print services, directory services, network and communication services, connection services for information technology, connection provision for communication technology, communication technology for users, education and training (ICT))

### Logistics

Services relating to the transport and storage of goods and information and improving the relevant processes.

**Categories:** (logistics, office supplies, document management, reprography, postal services, library and archives, removals (persons and furniture), mobility, vehicle fleet management, travel services, transport services)

### **Business Support**

Services that primarily support the management of an organisation, for example legal advice.

**Categories:** (business support (management support), finance and controlling, accounting, fixed assets and property, controlling and reporting, human resources management, payslip, recruitment, education and training, legal advice and contracts, patents and copyrights, insurance, marketing and communication, procurement)

### Organization-specific

Services relating to »people and organisation« which are specific to the type or sector of the organisation.

**Categories:** (secretarial services and translation, organisation-specific, business IT, sector-specific (for example healthcare), patient transport (healthcare), bed preparation (healthcare), radio and television (healthcare))

### Sustainability

State in which the parts of the ecosystem and their functions are preserved for present and future generations.

### Desk-based research: List of references

Acciona, revenue and number of employees retrieved from https://annualreport2020.acciona.com/ pdfs/int-report-acciona20.pdf on 19 July 2021. Address of headquarters retrieved from https://www.acciona.com/contact/ on 19 July 2021.

Advenis, revenue retrieved from https://www.advenis.com/wp-content/uploads/2021/04/ Advenis-Rapport-Financier-Annuel-2020-1.pdf / on 19 July 2021. Number of employees retrieved from https://www.advenis.com/qui-sommes-nous/ on 19 July 2021. Address of headquarters retrieved from http://www.advenis.com/index.php?action=groupe. On 19 July 2021.

Apleona, revenue retrieved from https://www.apleona.com/en/about-apleona/company/ on 19 July 2021.

Number of employees retrieved from https://www.apleona.com/media-relations/pressemitteilungen/ detail/apleonas-wachstumskurs-wird-unter-neuem-eigentuemer-pai-fortgesetzt/ on 19 July 2021. Address of headquarters retrieved from https://www.apleona.com/ueber-apleona/standorte/ deutschland/.

Caverion, revenue and number of employees retrieved from https://www.caverion.com/investors/ key-figures on 19 July 2021.

Address of headquarters retrieved from https://www.caverion.com/contact on 19 July 2021.

**Coor,** revenue and number of employees retrieved from https://www.coor.com/siteassets/ documents/ar-2020-eng.pdf on 19 July 2021. Address of headquarters retrieved from https://www.coor.se/ on 19 July 2021.

**Cresa**, revenue and number of employees retrieved from https://www.cresa.com/pl-PL/News/ Cresa-Moves-Into-New-DC-Headquarters-As-It-Continues-Global-Growth on 19 July 2021. Address of headquarters retrieved from https://www.cresa.com/ on 19 July 2021.

Cushman and Wakefield, revenue and number of employees retrieved from https://ir.cushmanwakefield.com/news/press-release-details/2021/Cushman--Wakefield-Reports-Financial-Resultsfor-Fourth-Quarter-and-Full-Year-2020/default.aspx on 19 July 2021.

Address of headquarters retrieved from https://www.cushmanwakefield.com/en/united-states/offices on 19 July 2021.

**Dorfner Gruppe,** revenue retrieved from https://www.dorfner-gruppe.de/ on 19 July 2021. Number of employees retrieved from https://www.bundesanzeiger.de/ on 19 July 2021. Address of headquarters retrieved from https://www.dorfner-gruppe.de/kontakt/ on 19 July 2021.

**Eiffage,** revenue retrieved from https://www.eiffage.com/files/live/sites/eiffage-v2/files/Publication/ Communiqu%c3%a9%20de%20presse/2021/Anglais/Press%20release%202020%20results.pdf on 19 July 2021.

Number of employees retrieved from https://www.eiffage.com/en/home/groupe/lessentiel.html Address of headquarters retrieved from https://www.eiffage.com/en/contact on 19 July 2021.

Facilicom, revenue and number of employees retrieved from https://view.publitas.com/facilicom\_ services\_group/facilicom-group-annual-financial-statements-2019/page/2-3 on 19 July 2021. Address of headquarters retrieved from https://facilicom.com/contact on 19 July 2021.

**Ferrovial**, revenue and number of employees retrieved from https://informeanualintegrado2020. ferrovial.com/en/on 19 July 2021.

Address of headquarters retrieved from https://www.ferrovial.com/en/contact/ on 19 July 2021.

Four FM AB, Address of headquarters retrieved from https://fourfm.com/en on 19 July 2021.

Grupo Eulen, revenue and number of employees retrieved from https://www.eulen.com/pe/en/ corporation/eulen-figures/ on 19 July 2021.

Address of headquarters retrieved from https://www.eulen.com/us/corporation/our-offices/#spain on 19 July 2021.

**GSH Group,** Address of headquarters retrieved from https://www.gshgroup.com/contact/ on 19 July 2021.

Jones Lang LaSalle, revenue and number of employees retrieved from https://s22.q4cdn. com/446208711/files/doc\_financials/2020/ar/JLL\_Annual\_Report\_2020.pdf on 19 July 2021. Address of headquarters retrieved from https://www.us.jll.com/en/locations on 19 July 2021.

**KESZ Group**, number of employees retrieved from http://www.kesz.hu/de on 19 July 2021. Address of headquarters retrieved from http://www.kesz.hu/en/contact on 19 July 2021.

Mitie, revenue and number of employees retrieved https://www.mitie.com/results-reports/ on 19 July 2021. Address of headquarters retrieved from https://www.mitie.com/contactus/ on 19 July 2021.

OCS, revenue retrieved from https://www.ocs.com/media/ocs/documents/international/annualreview/ocs-annual-review-ye-31-12-2020.pdf on 19 July 2021. Number of employees retrieved from https://www.ocs.com/uk/about-ocs/ on 19 July 2021.

Address of headquarters retrieved from https://www.ocs.com/uk/contact-us/find-an-office/ on 19 July 2021.

**Rekeep,** revenue and number of employees retrieved from https://www.rekeep.com/pdf/Bilancio-Rekeep-2020-ENG.pdf pdf on 19 July 2021. Address of headquarters retrieved from https://www.rekeep.com/en/contacts on 19 July 2021.

Samsic, revenue and number of employees retrieved from https://www.samsic.com/en/key-figures on 19 July 2021. Address of headquarters retrieved from https://www.samsic.fr/en/contact on 19 July 2021.

Simacek Facility Management Group, revenue and number of employees retrieved from https:// www.simacek.com/at/de/informationen/karriere-jobs.html on 19 July 2021. Address of headquarters retrieved from https://www.simacek.com/at/de/allgemeine-informationen/ kontakt.html on 19 July 2021.

Skanska AB, revenue and number of employees retrieved from https://group.skanska.com/495d6e/ siteassets/investors/reports-publications/annual-reports/2020/annual-and-sustainabilityreport-2020.pdf on 19 July 2021. Address of headquarters retrieved from https://group.skanska.com/ directions-head-office/ on 19 July 2021.

**Sodexo,** revenue and number of employees retrieved from https://www.sodexo.com/files/live/sites/ com-global/files/02%20PDF/Finance/Sodexo-Integrated-Report-Fiscal-2020.pdfon 19 July 2021. Address of headquarters retrieved from https://www.sodexo.com/contact-our-team.html on 19 July 2021. Strabag SE, revenue and number of employees retrieved from https://www.strabag. com/databases/internet/\_public/content.nsf/web/EN-STRABAG.COM-kennzahlen.html#?men1=4&men2=4&sid=440&h=5 on 19 July 2021.

Address of headquarters retrieved from https://www.strabag.com/databases/internet/\_public/ content.nsf/web/EN-STRABAG.COM-faq\_strabag.html on 19 July 2021.

**TVO Europe,** Address of headquarters retrieved from https://www.tvoeurope.com/#kontakty on 19 July 2021.

Vinci Group, revenue and number of employees retrieved from https://www.vinci.com/publi/vinci/ vinci\_consolidated-financial-statements-at-31-december-2020.pdf on 19 July 2021. Address of headquarters retrieved from https://www.vinci.com/vinci.nsf/en/press-releases/ pages/20160315-0830.htm on 19 July 2021.

### IMPRINT

### PUBLISHED BY

Drees & Sommer Schweiz AG Aemtlerstrasse 201 CH-8003 Zurich

info.schweiz@dreso.com www.dreso.ch

IN COOPERATION WITH The Royal Institution of Chartered Surveyors (RICS)

CONTACT Christoph Heer +41 79 678 79 83 christoph.heer@dreso.com

ENGLISH EDITING Mary Ann Reynolds FRICS

PHOTO CREDITS Cover: © Gettyimages - gremlin

© Drees & Sommer 2021



